Scholars Journal of Engineering and Technology (SJET)

Sch. J. Eng. Tech., 2014; 2(6B):890-894

©Scholars Academic and Scientific Publisher (An International Publisher for Academic and Scientific Resources) www.saspublisher.com ISSN 2321-435X (Online) ISSN 2347-9523 (Print)

Research Article

Thermostructural Analysis of Nitinol Tube

Md. Irfan¹, S. Irfan Sadaq², B. Yeswanth Kumar³, S. Shahar Banu⁴

1,2,4 Assistant Professor, Mechanical Engineering Department, Muffakham Jah College of Engineering & Technology, Hyderabad, Telengana, India - 500034

³Teaching Assistant, Mechanical Engineering Department, JNTUA College of Engineering, Pulivendula, YSR District, Andhra Pradesh, India – 516390

*Corresponding author

Md. Irfan

Email: mdirfan@mjcollege.ac.in

Abstract: Concept of deriving electrical power from solar radiation started in early 90's itself to get rid of the problems. The concept did not see much of light as water is being proposed to be used as primary working fluid in all solar devices. A device is designed as a part of this project, which utilizes the deformability of the shape memory alloy when it is cold and its reversion to its original shape (when the alloy is heated to above its transition temperature it return to its original length) as the power source for the device. Repetitive thermal cycling causes the strip of material to alternatively elongate and shorten. Thermal cycling over a period of time also trains the alloy to change shape repetitively and accurately with smaller temperature differentials. The device ultimately produces rotary motion, which will be converted into suitable mechanical means for pumping water in absence of conventional electrical power. The outcome of the project is a design of solar pump, which will give a promising solution for a farmer suffering from power shortage problems in summer season.

Keywords: Shape Memory Alloy, Thermo-Structural Anslysis, NiTi Alloy, Nitnol

INTRODUCTION

Concept of deriving electrical power from solar radiation started in early 90's [1]. This concept didn't see much of light as water is being proposed to be used as primary working fluid in all solar devices. Water is considered to be less reactive fluid as it takes more time to get transform into vapors phase. Due to this reason utilization of solar power is limited to the extent of deriving hot water only instead of steam[2].

Shape Memory Alloys

A shape memory alloy (SMA, also known as a smart metal, memory alloy, or muscle wire) is an alloy that remembers its shape, and can be returned to that shape after being deformed, by applying heat to the alloy[3-4]. To begin with the properties that are characteristic of shape memory alloys (SMA's) are understood and the same is discussed here. Two main characteristics identify shape memory alloys (SMA's), shape memory effect and pseudo elasticity[3]. By training the SMA's at a given temperature, they can be made to memorize a specific configuration, which can be activated via temperature change or via externally applied load. They can sustain a large amount of strain, suffer no permanent plastic deformation, and recover their original length upon heating.

Metallurgical Property of NiTi Allov

Unlike other metallic materials, SMAs undergo large amount of deformation without permanent deformation. Not only they can sustain large deformations, they can recover that strain upon temperature change. This characteristic of SMAs is due to their unique phase transformation mechanism. One type of SMA is Nitinol, which we will use as an example in explaining the unique characteristic of SMAs[5-6].

PROBLEM DEFINITION

A device is designed as a part of this project, which utilizes the deformability of the shape memory alloy when it is cold and its reversion to its original shape (When the alloy is heated to above its transition temperature it returns to its original length) as the power source for the device. Repetitive thermal cycling causes the strip of material to alternatively elongate and shorten. Thermal cycling over a period of time also trains the alloy to change shape repetitively and accurately with smaller temperature differentials. This device ultimately produces rotary motion, which will be converted into suitable mechanical means for pumping water in absence of conventional electrical power. The outcome of the project is a design of solar pump, which will give a promising solution for a farmer suffering

from power shortage problems in summer season. Study has been carried out for device made of stainless steel (SS) also to bring out the figure of merit associated with shape memory alloy compared to SS.

The basic working principle of the proposed design is when two weights are placed on two ends of tube, tube bends with compression on top & tension on bottom and When the temperature of upper portion of tube is increased due to incident radiation, metal in that portion will tend to expand and disrupt the balanced equilibrium conditions with the result being that a torque is developed with in tube which causes the tube to rotate about its axis.

Proposed design consists of a shape memory alloy (Nitinol) which will be connected on either side to two shafts. These shafts will acts as load transport members on which specified bending load will be applied. The other ends of shafts will be terminated in two supports through bearings. Supports will be firmly anchored and the tube rotates along the shafts. Bearings enable the tube to rotate freely with respect to supports.

DESIGN CALCULATION

It is required to derive expressions for maximum bending stress and thermal efficiency of the proposed design. These expressions will be useful during design calculations. This chapter brings out the details of theoretical formulation.

BENDING STRESS

If the tube is rotating at constant angular velocity $\boldsymbol{\omega}$, the stress can be related to moment from simple beam theory

$$\sigma_x = \frac{Bendingmoment}{Section modulus} = \frac{M}{Z}$$

$$Z = \frac{\pi}{16D} (2D^2)(2D) \delta = \frac{\pi}{4} (D^2) \delta = \prod R^2 \delta$$

Maximum bendingstress, $\sigma_{max} = \frac{M}{\Pi R^2 \delta}$

THERMAL EFFICIENCY

The tube is free to rotate about X – axis and no moment will be carried by the end supports (Pinned ends) as shown in fig-1.

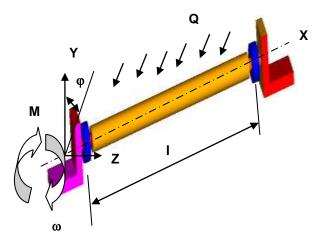


Fig-1: Rotation of Shape memory alloy tube

The thermal power input to the tube is

$$P_i = 2 \alpha_T Q_0 R 1$$

With this thermal efficiency can be expressed as

$$\begin{split} & \eta_{\text{T}} = \frac{M_{\text{z0}} \, \alpha \, \alpha_{\text{T}} Q_{_{0}} \, I}{2 \, \delta \, \rho \, C \, R \, 2 \, \alpha_{\text{T}} \, Q_{_{0}} \, R \, I} \, Sin \bigg(\psi + \frac{\Pi}{2} \bigg) \\ & \eta_{\text{T}} = \frac{M_{\text{z0}} \, \alpha \, I}{4 \, \delta \, \rho \, C \, R^{2}} \, Sin \bigg(\psi + \frac{\Pi}{2} \bigg) \end{split}$$

From the expression for maximum bending stress $M = \sigma_{Max} \ \pi \ R^2 \ \delta$

$$\eta_{T} = \frac{\sigma_{\text{Max}} \prod R^{2} \delta \alpha}{4 \delta \rho C R^{2}} Sin \left(\psi + \frac{\Pi}{2} \right)$$

From this maximum thermal efficiency becomes Where

α: Coefficient of thermal expansion

ρ: Density

C: Specific heat

FE ANALYSIS

Strength based design of the Nitinol is carried out based on the theoretical formulation established in previous chapter. Based on the design calculations dimensions of the tube are arrived. Design calculations are also extended by considering the tube material as stainless steel in order to highlight the figure of merit with nitinol when compared to stainless steel. Then the design is verified through Finite Element Method (FEM). This chapter brings out the details of design calculations along with the dimensional models for both nitinol tube and Stainless Steel (SS) tube and comparison of results.

DESIGN INPUTS

The following design inputs are considered

- Bending Weights = 98 Kg (Total)
- Desired factor of safety = 2
- Yield stress For nitinol = 2.3×10^8 Pa For SS = 3.3×10^8 Pa

DESIGN OF NITINOL TUBE Strength Based Design

From the yield stress and desired factor of safety maximum bending stress of the tube is calculated as follows.

An expression for maximum bending moment is obtained from the following diagram with length as variable parameter, as shown in Fig-2

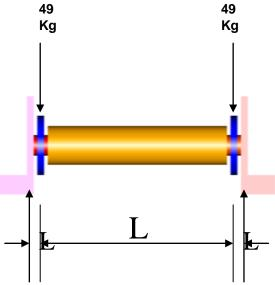


Fig-2: length and variable parameter

Maximum bending moment, $M = 98 \times 9.81 \times L$ Where L: Length

Using theoretical expression derived for bending stress the dimensions of the tube are obtained as follows.

$$115 = \frac{M}{\pi R^2 \delta}$$

$$R^2 = \frac{98 * 9.81 * 100}{\pi * 2 * 115}$$

$$R = 12mm$$

While satisfying the above expression l = 100 mm

R: Radius of tube = 12 mm δ : Thickness of tube = 2 mm

APP 17 2844 26 97 29

Fig-3: Geometrical and meshed model of SMA tube

THERMO STRUCTURAL ANALYSIS – NITINOL TUBE

The same FE model used for structural analysis in previous chapter is also extended for thermo structural analysis. Input radiation power is applied on the top surface of the tube. Input radiation power is calculated using the following relation

$$P_i = 2 \alpha_T Q_0 R 1$$

Where

 α_T : Thermal diffusivity

$$=\frac{K}{\rho.C_p}$$

In which

K: Thermal conductivity = 18 W/mK

 ρ : Density = 6450 Kg/m³

 C_p : Specific heat = 840 J/KgK

$$\alpha_{T} = \frac{K}{\rho.C_{p}} = \frac{18}{6450x840} = 3.3x10^{-6}$$

 Q_0 : Incident radiant flux = 7.07 x 10^{11} W/m²

R: Radius of tube = 12 mm = 0.012 m

L: Length of tube = 100 mm = 0.1 m

Input radiation power = $2 \times 3.3 \times 10^{-6} \times 7.07 \times 10^{11} \times 0.012 \times 0.1 = 5599.44 \text{ W}$

After carrying out thermal analysis the temperature distribution thus obtained is taken as load and in addition to this structural bending load is also imposed on the FE model. Then the FE model is solved for thermo structural analysis and angular rotation is obtained as an outcome of the analysis. From analysis the maximum angular rotation is observed to be 0.038 radians. The angular rotation plot is shown in Fig-4.




Fig-4: Angular rotation plot of SMA tube

From the angular rotation torque is calculated using following relation.

$$T = \frac{G \theta J}{I}$$

Where

G: Shear modulus = $3.15 \times 10^{10} \text{ Pa}$

 θ : Angular rotation = 0.038 radians

J: Polar moment inertia of the tube = $9.27 \times 10^{-9} \text{ m}^4$

L: Length of tube = 0.1 m

From the above torque is computed to be 111 N-m.

The thermal efficiency of the proposed design is calculated as follows.

Where

 α : Coefficient of thermal expansion = 6.7 x 10^{-3}

 ρ : Density = 6450 Kg/m³

C: Specific heat = 840 J/KgK σ_{max} : Maximum bending stress = 115 MPa

From the above thermal efficiency is obtained as 15%. Output power = Input power x Thermal efficiency = 5599.44 x 0.15

= 840W

RESULTS AND DISCUSSION

The results are segregated into the following three categories for summarizing in design parameters and results.

The results obtained for tube made with nitinol and SS using analytical method and FEM are compared in Table-1, and the graphs are plotted in fig-5 to 9.

Table -1 Summary of results

Tuble 1 building of results				
Sl. No.	Description	Nitinol	Stainless Steel (SS)	
1.	Desired Factor of Safety	2		
2.	Yield stress	230 MPa	330 MPa	
3.	Maximum bending stress	115 MPa (Analytical method)	220 MPa (Analytical method) 226 MPa (FEM)	
4.	Deformation	0.032530	0.002204	
5.	Maximum Strain	0.001921	0.001130	
6.	Length	100 mm	50 mm	
7.	Radius	12 mm	5.89 mm	
8.	Thickness	2 m	2 mm	
9.	Angular rotation	0.038 radians	0.0178 radians	
10.	Driving torque	111 N-m	30 N-m	
11.	Thermal efficiency	15 %	3 %	
12.	Output power	840 W	50 W	

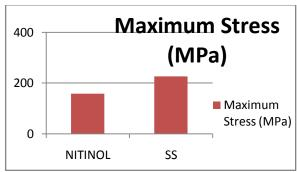


Fig-5: Stresses developed in both the materials

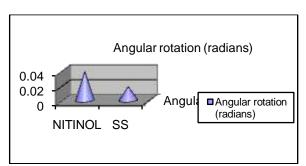


Fig-6: Angular of rotation for steel and shape memory alloy

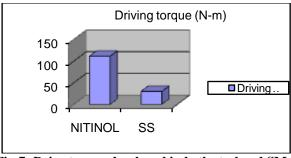


Fig-7: Drive torque developed in both steel and SMA

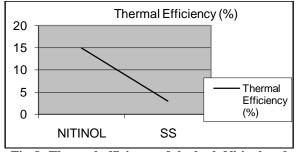


Fig-8: Thermal efficiency of the both Nitinol and Steel tubes

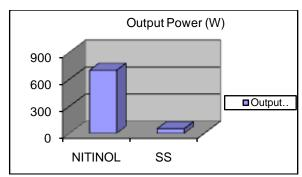


Fig-9: Output power of the Nitinol tube and Steel tube

CONCLUSION

This project is taken up in the upcoming area i.e. shape memory alloys. A low cost solar pump based on shape memory alloy is designed which can be comfortably procured by a farmer for meeting water pumping requirements during electrical power shutdown. As an outcome of the project an analytical method is established to design the tube and to calculate the thermal efficiency. In order to highlight the figure of merit associated with nitinol, study is extended for stainless steel also. During the design the dimensional parameters like length, radius and thickness are carefully chosen to achieve compromise between higher value of bending stress for achieving maximum possible thermal efficiency and the constraint from factor of safety point of view seeking for limiting the bending

stress. Proposed analytical method is validated with Finite Element Method (FEM).

REFERENCES

- Thirugnanasambandam M, Iniyan S, Goic R; A review of solar thermal technologies. Renewable and sustainable energy reviews, 2010; 14(1):312-322
- 2. Jacobson MZ, Delucchi MA; Providing all global energy with wind, water, and solar power, Part I: Technologies, energy resources, quantities and areas of infrastructure, and materials. Energy Policy, 2011; 39(3):1154-1169.
- 3. Schetky LM; Shape-Memory Alloys. Kirk-Othmer Encyclopedia of Chemical Technology. 1982.
- 4. Liang C, Rogers CA; One-dimensional thermomechanical constitutive relations for shape memory materials. Journal of intelligent material systems and structures, 1990; 1(2): 207-234.
- 5. Miura F, Mogi M, Ohura Y, Hamanaka H; The super-elastic property of the Japanese NiTi alloy wire for use in orthodontics. American Journal of Orthodontics and Dentofacial Orthopedics, 1986; 90(1):1-10.
- 6. Lin B, Gall K, Maier HJ, Waldron R; Structure and thermomechanical behavior of NiTiPt shape memory alloy wires. Acta biomaterialia, 2009; 5(1):257-267.