Scholars Academic Journal of Biosciences (SAJB)

Sch. Acad. J. Biosci., 2015; 3(4):369-374 ©Scholars Academic and Scientific Publisher (An International Publisher for Academic and Scientific Resources) www.saspublishers.com

Research Article

ISSN 2321-6883 (Online) ISSN 2347-9515 (Print)

Carbon mineralization in soil mixed with leaves and tubers of red beet, red radish and watermelon radish

Tuğçe Gazioğlu¹, Hüsniye Aka Sağlıker^{1*}, Nigar Yarpuz Bozdoğan², Nacide Kızıldağ³, Cengiz Darıcı³

¹Osmaniye Korkut Ata University, Department of Biology, 8000 Osmaniye, Turkey ²Cukurova University, Vocational School of Technical Sciences, 01350 Adana, Turkey

³Cukurova University, Department of Biology, 01330 Adana, Turkey

*Corresponding author

Hüsniye Aka Sağlıker Email: hasagliker@osmaniye.edu.tr

Abstract: The objective of the present study was to determine how carbon mineralization of red beet soil (*Beta vulgaris* L. var. *rapacea*, Chenopodiaceae) is affected by the addition of red radish (*Raphanus sativus* L. var. *radicula*, Brassicaceae), watermelon radish (*Raphanus sativus* L., Brassicaceae) and red beet leaf, tuber and their mixtures (containing 2.0% total organic carbon) under the laboratory conditions (60 days at 28°C). Carbon mineralization of all soil-plant mixtures was determined by CO_2 respiration. The ratios of C mineralization (%) in soils added red radish tuber, leaves and tubers of watermelon radish, leaves and tubers of red radish was significantly higher than no added soil at the end of 60 days. C mineralization ratio increased especially in addition of red radish leaves together with tuber. This result show that organic C and N contents and organic matter quality of red radish were more preferred by soil microorganisms than organic matter of the red beet and watermelon radish.

Keywords: Carbon mineralization, Microbial activity, Organic matter additions, Radish, Red beet.

INTRODUCTION

Allelopathy can be defined as chemical interactions between and among both plants and microorganisms via releases of biologically active chemical compounds into the environment [1]. During the past three decades this scientific field has received growing attention from soil scientists, microbiologists, ecologists, plant physiologists, biochemists, botanists, weed scientists, agronomists, and natural product chemists [2].

The allelopathic potential of certain weed and crop species can influence the growth and distribution of associated weed species and the yield of desired plants, and allelopathy has been employed successfully in biocontrol programs focusing on control of problematic weeds and plant diseases [1, 3]. This allelopathic effects to the weeds is an important subject for biological control in the field conditions [4].

The Brassicaceae family is important for allelopathic potential, as its members produce allelopathic substances [5]. The genus *Raphanus* is a member of Brassicaceae family. The allelopathic effects of *Raphanus sativus* L. succesfully controls the *Sorghum halepense* in cotton fields, when grown in rotation with cotton [4].

Soil microbial respiration is an important bioindicator [6] that it has been commonly used to evaluate the effects of management practices on soil biological quality [7]. The aim of this study was to specify how carbon mineralization of red beet (*Beta vulgaris* L. var. *rapacea*, Chenopodiaceae) soil is effected by the addition of red radish (*Raphanus sativus* L. var. *radicula*, Brassicaceae), watermelon radish (*Raphanus sativus* L., Brassicaceae) and red beet leaves, tubers and their mixtures (containing 2.0% their own total organic carbon) under the laboratory conditions (60 days at 28°C) in a district (Kadirli, Osmaniye) of the Eastern Mediterranean region, Turkey.

MATERIALS AND METHODS

Kadirli, a district of Osmaniye, is located in the eastern Mediterranean region of Turkey. Radish is a plant that grows fast and has an increasing share in foreign and domestic markets. The soil, leaf and tuber samples from three different fields were used for this study. First, second and third plants from these fields were selected as red radish (*Raphanus sativus* L. var. *radicula*, Brassicaceae), watermelon radish (*Raphanus sativus* L., Brassicaceae) and red beet (*Beta vulgaris* L. var. *rapacea*, Chenopodiaceae), respectively.

Soil samples from three different fields were collected from the upper 0-20 cm in March 2013. These soils were air-dried, and then sieved with a 2 mm mesh sieve. Red beet soil was used for incubation experiments because of its total carbon content (2.04 \pm 0.05 C%). No plant leaf or tuber was added to red beet soil in the first mixture. 100 g of red beet soil was mixed with 3.16 g oven-dried red beet leaves (63.2 \pm 2.35 C%), 3.13 g watermelon radish leaves (63.8 ± 2.35 C%), 3.10 g red radish leaves (64.5 ± 1.54 C%), 2.81 g red beet tubers (71.2 \pm 2.35 C%), 2.83 g watermelon radish tubers (70.6 \pm 2.67 C%), 2.72 g red radish tubers $(73.6 \pm 1.16 \text{ C\%})$, 3.16 g red beet leaves plus 2.81 red beet tubers, 3.13 watermelon radish leaves plus 2.83 g watermelon radish tubers and 3.10 g red radish leaves plus 2.72 g red radish tubers in the second, third, fourth, fifth, sixth, seventh, eighth and ninth mixtures, respectively. Amounts of leaves and tubers added to red beet soil were chosen according to their own total organic carbon contents. Leaves and tubers of three plants always contained 2.0% total organic carbon. Total organic carbon content of red beet leaves (2.0%) plus tubers (2.0%), watermelon radish leaves (2.0%) plus tubers (2.0%), red radish leaves (2.0%) plus tubers (2.0%) was 4%. To measure soil microbial activity in red beet fields, a control soil which was not added plant parts was included. All of soil samples were moistured to 80% of own field capacity [8]. The CO_2 derived from microbial activity was measured according to Benlot [9].

The texture of soil was estimated by a Bouyoucos hydrometer [10] and field capacity water

(%) was determined by a vacuum pump with 1/3 atmospheric pressure [11]. The soil pH was determined in mud saturated (1:2.5 soil-to-water suspension) using pH meter [12]. CaCO₃ content (%) of soil was determined by Scheibler calcimeter [13]. The contents of organic carbon and total nitrogen of samples (%) were determined by the Anne and Kjeldahl methods, respectively [14].

Solid phase extraction (SPE) method was used for extraction procedures of pesticide residues in biobed, farm-soil and water [15].

Repeated Measures (General Linear Model) analysis was performed to determine the differences in the carbon mineralization over incubation time among mixtures [16]. Results were given as means and standard errors in tables and the figures. Differences between the data were assumed as significant at $P \leq 0.05$ levels. Obtained data from this study were analysed using SPSS v.11.5.

RESULTS AND DISCUSSION

Red beet, red radish and watermelon radish and their field soils had different physical and chemical characteristics (Table 1-2). Pesticide residue did not find in all of red radish, watermelon radish and red beet soils. Red beet soils were used in the all incubation experiments because of its total organic C content (2.04%) and being a member of the different family (Chenopodiaceae).

field soils in Kadirli-Osmaniye						
Characteristic	Red beet soil	Watermelon radish soil	Red radish soil			
Sand [2–0.02 mm (%)]	$77.5\pm0.78a$	$69.5\pm0.50b$	$79.2\pm0.89a$			
Silt [0.02–0.002 mm(%)]	$5.60\pm0.81a$	$11.3\pm0.53b$	$7.96\pm0.30a$			
Clay [<0.002 mm (%)]	$16.9\pm0.16a$	$19.3\pm0.61b$	$12.9\pm0.74c$			
Texture type	Sandy loam (SL)	Sandy loam (SL)	Sandy loam(SL)			
Field capacity (%)	$21.9\pm0.52a$	$22.7 \pm 1.45a$	$23.2\pm0.39a$			
pH	$7.45\pm0.05a$	$7.77\pm0.04b$	$7.59\pm0.03a$			
CaCO ₃ (%)	$23.5\pm0.29ab$	$22.6\pm0.30a$	$24.4\pm0.30b$			
C (%)	$2.04\pm0.05a$	$1.90\pm0.05a$	$1.84\pm0.06a$			
N (%)	0.11 ± 0.01a	$0.20\pm0.01b$	$0.23\pm0.03b$			
C/N	$18.8 \pm 1.34a$	$9.70\pm0.33b$	$8.16\pm0.81b$			
Pesticide residue (ppm)	$0.00 \pm 0.00a$	$0.00 \pm 0.00a$	$0.00 \pm 0.00a$			

Table 1: Physical and chemical characteristics (mean \pm S.E.; n=3) of red beet, watermelon radish and red radish field soils in Kadirli-Osmanive

Different letters denote significant differences among three field soils ($P \le 0.05$).

			growing in Kadi	rii-Osmaniye.	
	Analysis		Red beet	Watermelon radish	Red radish
_	Z	Leaf	$0.18\pm0.009ax$	$0.42 \pm 0.02 bx$	$0.36 \pm 0.02 bx$
	N%	Tuber	0.28 ± 0.017 ax	0.31 ± 0.017 ax	0.29 ± 0.03 ax
	С	Leaf	63.2 ± 2.35 ax	63.8 ± 2.35 ax	64.5 ± 1.54 ax
	%	Tuber	71.2 ± 2.35 ay	70.6 ± 2.67 ax	73.6 ± 1.16 ay

 Table 2: C and N contents (%; mean ± S.E.; n= 3) of red beet, watermelon radish and red radish leaves and tubers growing in Kadirli-Osmaniye.

a and b letters denote significant differences among three plants. x and y letters denote significant differences among different plant parts ($P \le 0.05$).

The cumulative $C(CO_2)$ values of soil added watermelon radish leaves were significantly different

from soil added red beet leaves at the end of 60 days (p = 0.007, Figure 1).

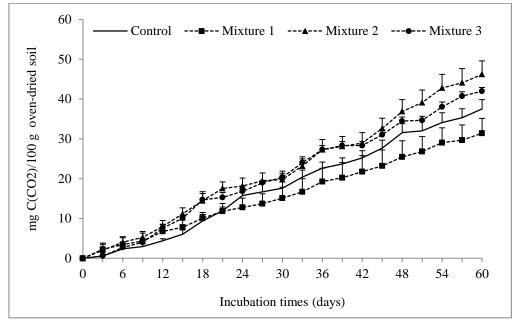


Fig 1: Cumulative C mineralized (mean \pm S.E.; n = 3) in no added (Control), soils added red beet (Mixture 1), watermelon radish (Mixture 2) and red radish leaves (Mixture 3) of Kadirli-Osmaniye, at different days.

In the light of the results obtained, it can be said that watermelon radish leaves are more suitable organic substance to be used as C source by microorganisms. Soil texture and organic matter are significantly affected by microbial biomass and activity [17, 18]. Mineralization kinetics of organic matter is directly related to the quality (such as humification degree) of the organic matter [19]. Leaf N content (0.42%) of watermelon radish is significantly higher than red beet leaves (0.18%). This value can explain why watermelon radish leaves is more mineralized than red beet leaves. It has been reported that N contents of the soils is a very significant parameter for soil microorganism activity and mineralization [20, 21].

There was only one difference between no added soil and soil mixed with red radish tuber (p = 0.020, Figure 2). When C and N values (%) of the red radish tuber were examined, there was no significant difference among three plant tubers. This result gives an idea that red radish tuber is an organic substance source more easily decomposed by microorganisms than the others.

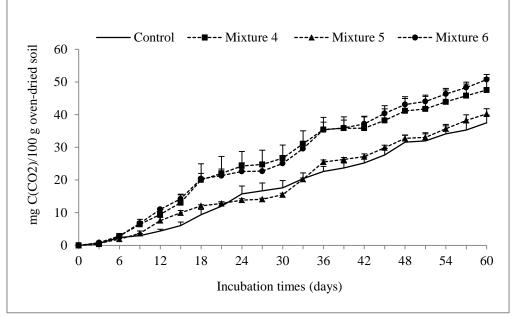


Fig 2: Cumulative C mineralized (mean \pm S.E.; n = 3) in no added (Control), soils added red beet (Mixture 4), watermelon radish (Mixture 5) and red radish tubers (Mixture 6) of Kadirli-Osmaniye, at different days.

For the soils mixed together with leaf and tuber (Figure 3), C mineralizations of watermelon radish and red radish were significantly higher than no added soil (p = 0.014 and p = 0.000, respectively). When soils added leaf and tuber were gathered according to total C and N contents (%) of two parts of each plant (leaf + tuber C, leaf + tuber N), total N content can be ordered

as watermelon radish (0.73%), red radish (0.65%) and red beet (0.46%), respectively. C contents of plant parts were similar in the total. Difference between two plants (watermelon radish and red radish) and no added soil can be connected with total N contents of two parts of plants.

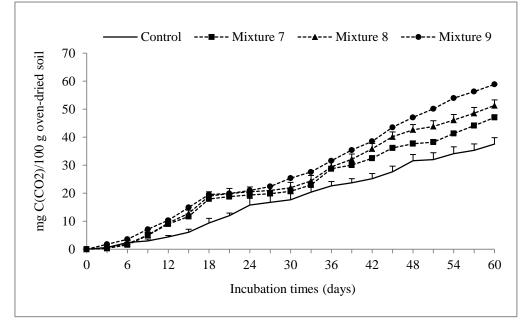


Fig 3: Cumulative C mineralized (mean \pm S.E.; n = 3) in no added (Control), soils added red beet (Mixture 7), watermelon radish (Mixture 8) and red radish leaves plus tubers (Mixture 9) of Kadirli-Osmaniye, at different days.

C mineralization ratio (%) of soil added red radish tuber, leaves and tubers of watermelon radish, leaves and tubers of red radish was significantly higher than no added soil at the end of 60 days (Figure 4). While the lowest C mineralization ratio was in soil added red beet leaves the highest ratio was found soil mixed together with leaves and tubers of red radish.

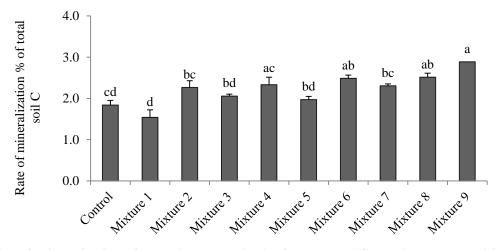


Fig 4: Ratios of mineralization of organic carbon (Rm) of no added (Control) and all additions in Kadirli-Osmaniye (mean \pm S.E.; n = 3), at the end of the incubation period (60 days). Different letters denote significant differences among no added and the other mixtures at P \leq 0.05 level [soils added red beet leaves (Mixture 1), watermelon radish leaves (Mixture 2), red radish leaves (Mixture 3), red beet tubers (Mixture 4), watermelon radish tubers (Mixture 5), red radish tubers (Mixture 6), red beet leaves plus tubers (Mixture 7), watermelon radish leaves plus tubers (Mixture 8) and red radish leaves plus tubers (Mixture 9)].

These results showed that especially red radish leaves and tubers additions to the soils increased the microbial activities of this soil. The results from our study suggest that microorganisms in this soil might be capable of usage to the added organic matter (especially red radish) by C mineralization. Aggangan et al. [22] found that rates of microbial respiration and biomass concentration were significantly influenced by the amount of eucalypt leaf litter added in both native forest and pasture soils.

CONCLUSION

Our results suggest that red beet, watermelon radish and red radish leave or/and tuber additions increased C mineralization. C mineralization increased especially by addition of red radish leaves together with tuber. This result show that organic C and N contents and organic matter quality of red radish were more preferred by soil microorganisms than organic matter of the red beet and watermelon radish. It might be said that selected plants in this study have no allelopathic effects on C mineralization of soil microorganisms.

Acknowledgements

This study was financially funded by the Osmaniye Korkut Ata University Research Foundation (Project No: 2013PT3015).

REFERENCES

- 1. Bhowmik PC, Inderjit K; Challenges and opportunities in implementing allelopathy for natural weed management. Crop Protection, 2003; 22: 661-671.
- 2. Inderjit K, Keating I; Allelopathy: Principles, procedures, processes and promises for biological

control. Advances in Agronomy, 1999; 67: 141-231.

- Belz RG; Allelopathy in crop/weed interactions an update. Pest Management Science, 2007; 63: 308-326.
- Doğan A, Uygur FN; Effects of *Raphanus sativus* L. extract on weeds and crops. Allelopathy Journal, 2006; 17: 273-278.
- 5. Bell DT, Muller CH; Dominance of California annual grasslands by *Brassica nigra*. American Midland Naturalist, 1973; 90: 227-299.
- Quemada M, Menacho M; Soil respiration one year after sludge application. Biology Fertility of Soils, 2001; 33: 344-346.
- Li WH, Zhang CB, Jiang HB, Xin GR, Yang ZY; Changes in soil microbial community associated with invasion of the exotic weed. Mikania micranth H. B. K. Plant Soil, 2006; 281: 309-324.
- Schaefer R; Characteres et evolution des activites microbiennes dans une chaine de sols hidromorphes mesotrophiques de la plaine d'Alsace. Revue D Ecologie Et De Biologie Du Sol, 1967; 4: 567-592.
- Benlot C; Recherches sur les activites biochimiques dans les successions de sols derives de cendres volcaniques sous climat tropical humide (Zaire-Indonesie). ENS Lab., De Zoologie, Paris, 1977: 73-76.
- Bouyoucos GS; A recalibration of the hydrometer for mohing mechanical analysis of soil. Agronomy Journal, 1951; 43: 434-438.
- 11. Demiralay I; Toprak fiziksel analizleri. Atatürk Üniversitesi Ziraat Fakültesi Yayınları, Erzurum, Türkiye, 1993.
- 12. Jackson ML; Soil chemical analysis. Prentice-Hall, Inc., Englewood Cliffs, NJ, 1958.

- 13. Allison LE, Moodie CD; Carbonate. American Society Argonomy, 1965; 9: 1379-1396.
- 14. Duchaufour P; Precis de Pedologie. Masson et C1e, Paris, 1970: 435–436.
- Bozdogan AM, Yarpuz Bozdogan N, Aka Sagliker H, Oztekin ME, Daglioglu N; Determination of absorption and degradation of some pesticides in biobed. Journal of Food Agriculture and Environment, 2014; 12: 347-351.
- 16. Kleinbaum DG, Kupper LL, Muller KE, Nizam A; Applied regression analysis and other multivariable methods. Duxbury Press, California, 1998.
- Hassink J; Effects of soil texture on the size of the microbial biomass and on the amount of C mineralized per unit of microbial biomass in Dutch grassland soil. Soil Biology Biochemistry, 1994; 26: 1573-1581.
- Wardle DA; A comparative assessment of factors which influence microbial biomass Carbon and Nitrogen levels in soil. Biological Reviews, 1992; 67: 321-358.
- Sequi P, Benedetti A; Management techniques of organic materials in sustainable agriculture. In: Dudal R (ed), Integratiod Plant Nutrition Systems, Vol. XII, FAO-Fertilizer and Plant Nutrition Bulletin, Rome, 1995: 139-155.
- Merrick MJ, Edwards RA; Nitrogen control in bacteria. Microbiology and Molecular Biology Reviews, 1995; 59: 604-622.
- 21. Marzluf GA; Genetic regulation of nitrogen metabolism in the fungi. Microbiology and Molecular Biology Reviews, 1997; 61: 17-32.
- 22. Aggangan RT, O'Connell AM, McGrath JF, Dell B; The effects of *Eucalyptus globulus* Labill. leaf litter on C and N mineralization in soils from pasture and native forest. Soil Biology and Biochemistry, 1999; 31: 1481-1487.