### Scholars Academic Journal of Biosciences (SAJB) Sch. Acad. J. Biosci., 2016; 4(6):526-529 ©Scholars Academic and Scientific Publisher (An International Publisher for Academic and Scientific Resources)

# ISSN 2321-6883 (Online) **ISSN 2347-9515 (Print)**

DOI: 10.36347/sajb.2016.v04i06.013

**Original Research Article** 

# Principal Component Analysis towards viability of *Cicer arietinum* seeds using electric field under laboratory condition

\*Piyali Barman, Rina Bhattacharya

Department of Environmental Science, University of Kalyani, Nadia, West Bengal-741235, India

#### \*Corresponding author

www.saspublishers.com

Piyali Barman Email: piyalibarman2912@gmail.com

Abstract: The impact of power lines on the crops are well established from different observations over the globe. In this work we have carried out an experiment in laboratory to observe the influence of electric field on *Cicer arietinum* seeds. The seeds are exposed to electric field ranges 5 - 25 volt for an interval of 20 minutes. It is noted that the germination percentage is decreased for the exposure time of 120 minutes irrespective of electric field. Treated dose of 10 volt/60 minute is found to be optimum from Principal Component Analysis of the physiological and biochemical characteristics of Cicer arietinum seeds.

Keywords: Cicer arietinum, germination, electric field, Principal Component Analysis

## **INTRODUCTION**

The germinating capacity depends mainly on the seed viability which may subject to irreversible degenerative changes with time and causes poor yields. Various methods are applied to stimulate germination process. Physical stimulation agents viz electric field, magnetic field and ionizing radiations are used to improve the quality of various vegetables, crops and cereals [1-6]. Now concern is raised about the growth of productivity of plants which are environmentally safe. Enhancements of germination of different species with magnetic or electric field are reported by several scientists over the globe [7-12]. There is a scope to investigate the dependence of germination characteristic under electric field on the most widely used Cicer arietinum (gram) seeds. The objective of our study is to observe the physiological and biochemical properties of gram seeds under different exposure levels of electric field (EF).

## **EXPERIMENTAL SETUP**

The Cicer arietinum seeds (Mahamaya 2 variety) are obtained from Beharampur pulses and oil seed research station, Murshidabad, West Bengal and kept in a dry place. Undamaged seeds are selected manually and five groups of 20 seeds are taken. Seeds are disinfected with HgCl<sub>2</sub> and distilled water and then soaked for 12 hrs in water. The seeds are treated with electric field strengths 5 to 25 volt (increasing at a step of 5volt) and each field with exposure time from 20 -120 minute at a step of 20 minutes. The experimental set up is given in Fig 1. The size of the plate and distance between the plates of the electric field are (45Cm/26.5Cm) and 12.5Cm respectively.

#### METHODOLOGY

Average germination percentage is estimated using the following equation [13].  $G_p = \Sigma \frac{N_i}{D_i} X100$  .....(1)

Where  $N_i$  = total number of germinated seeds on the ith day and  $D_i =$  Number of seeds used.

Germinated seeds are counted every day and germination ability is considered by the cumulative percentage of germination at the end of 7 th day. Samples of germinated seeds are given in Fig 2.

Biochemical parameters viz carbohydrate, protein, alpha amylase, catalase and peroxidase content of 7<sup>th</sup> day seedlings are estimated using standard methods [14-16]. Principal component analysis is computed to observe the contribution of different factors with XLSTAT software win.112 version [17].



Fig-1: Experimental set up

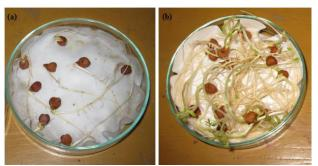


Fig-2: The germinated seeds of *Cicer arietinum* (a) Control (b) Treated (10V/40min)

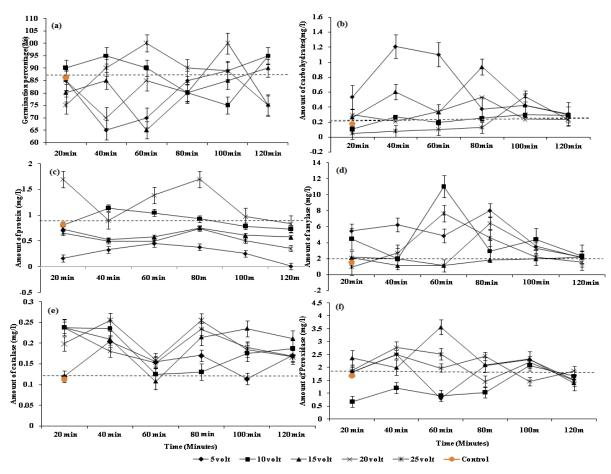


Fig-3: Physiological and biochemical characters of *Cicer* seeds (a) Germination percentage (b) Carbohydrate (c) Protein (d) α amylase (e) Catalase and (f) Peroxidase

#### **RESULTS AND DISCUSSION**

Physiological and biochemical characteristics of *Cicer arietinum* seeds under different levels of electric field and exposure time are depicted in Fig 3. The dotted lines are for control seeds. The percentage of germination is found to increase for 10 volt with exposure times 20min, 40min and 60min. Positive response is obtained only for exposure time 100 min for the applied field of 20 volt. The enhancement of germination is also observed for 40min, 60min and 80 min exposure times at 25volt. Negative responses are obtained for other doses. The increasing level of carbohydrate for all the exposure times is noticeable for applied field 5-20 volts except 20min exposure time at 20 volt.

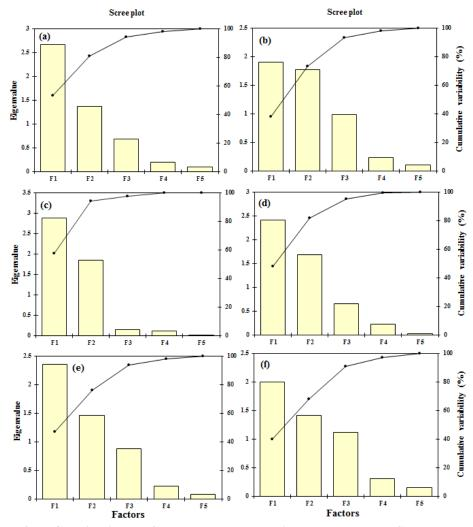


Fig-4: Scree plots of (a) Germination (b) Carbohydrate (c) Protein (d) α amylase (e) Catalase and (f) Peroxidase concentration of *Cicer arietinum* 

The carbohydrate content is increased by a factor ranges from 1.18 to 5.86 in comparison with the control. In case of protein positive response are obtained for the levels 10 volt with 20 min, 40 min, 60 min, 80 min and 20 volt with all exposure times.

In case of amylase activity the response is significant for all levels except 25 volt with 20min exposure time. Catalase are found low for the levels of (10 volt, 60 min) and (25 volt,80 min) whereas for peroxidase (10 volt, 60 min), (5volt, 20 min) and (15 volt, 60min) respectively.

Scree plot of the visual explanation of the variability of different treatment using principal component analysis (PCA) is shown in Fig. 4.

#### CONCLUSION

Electric field has significant effects on seed germination and physical and biochemical properties of young plants. Considering the response of EF on physiological and biochemical characteristics of *Cicer arietinum* seeds, exposure level at10volt with 60 min exposure may be considered as the optimum for electric field stimulation

# ACKNOWLEDGEMENT

Financial assistance of University Grants Commission, New Delhi and University of Kalyani is thankfully acknowledged.

# REFERENCES

- 1. Blonskoya AP; Mironova AN; and Okulova VA; Effect of electrical treatment of sowing material on quality of the new yield. Electronnoyaorbrabotka-Materialov, 1983; 6: 71.
- 2. Kondrateva A; Moiseeva S; Alpert M.; The effect of an electrical field on the conservation period and quality of wheat. Mukomol no elevatornoya I dombikormovaya-Promyshelnnost, 1985; 12: 25.
- Lynikiene S; and Pozeliene A; The separation of vegetable seed in an electric field. Zemes. Ukio. Inzinerja, Mokslo. Darbai, 1998; 30: 105.
- 4. Tenford TS; Kaune WH; Interaction of extremely low frequency electric and magnetic field with humans. Health Physics, 1987; 52: 585-606.
- 5. Verma VS; Singh RA; Yadav RA; Effect of electric treatment of crop soil on yield and yield attributes of wheat. Farm Science Journal, 1988; 3 (1): 92-96.
- 6. Zhang H; Hashinaga F; Effect of high electric field on the quality of *Satsuma* mandarin fruits. J. Soc. High-Tech. Agri., 1997; 9 (2): 107-113.
- Hanafy MS; Gehan H; Ekram A. El-Mate; The effect of electric field on some biophysics, physiological and cytological properties in Broad bean. Fifth Radiation Physics conference, 2000; 34 (II): March 2001.
- Bai-YA; Yucai H; Bai Y; and Hu Y;. Original mechanism of Biological effects of electrostatic field on crop seeds. Trans. Chinease Soc. Agri. Eng., 2003; 19(2): 49-51.
- 9. Bhattacharya R; and Barman P; Application of magnetic field on the early growth of *Cicer arietinum* seeds. Int. J. Phys., 2011; 4: 1-10.
- Bhattacharya R; and Barman P; 132 KV High Voltage Power Transmission Line and Stress on *Brassica juncea*. Int. J. Electro. Comm. Tech. 2013; 4: 151-153.
- 11. Barman P; and Bhattacharya R; Impact of 400kV high tension line on *Saccharum officinarum* (sugarcane): A preliminary observation. Int. J. Innov. Res. Sci. Eng. Tech. 2014; 3: 296-299.
- Barman P; and Bhattacharya R; Impact of Electric and Magnetic Field Exposure on Young Plants-A Review. Int. J. Curr. Res. Aca. Rev. 2016; 4(2): 182-192
- 13. Shukla R; Kumar G; Comparative Effect of X-Rays and Laser Beam on the genetic architecture of *Lathyrus sativus* L. Int. J. Genetics. 2011; 1(1): 01-04.
- 14. Lowry OH; Rosebrough NJ; Farr AL; and Randall RJ; Protein measurement with the Folin phenol reagent. J. Biol. Chem. 1951; 193: 265-275.

- 15. Bernfield P; Colowick SP; and Kaplan NO; Amylase,  $\alpha$  and  $\beta$ , in Methods in Enzymology. Academic Press. New York, USA. 1955; 149–158.
- Miller GL; Use of dinitrosalisylic acid reagent for determination of reducing sugar. Anal. Chem. 1959; 31(3): 426–429.
- Cattell RB; The Scree test for the number of factors Multivariate Behavioral Research. 1966; 1: 245– 276.