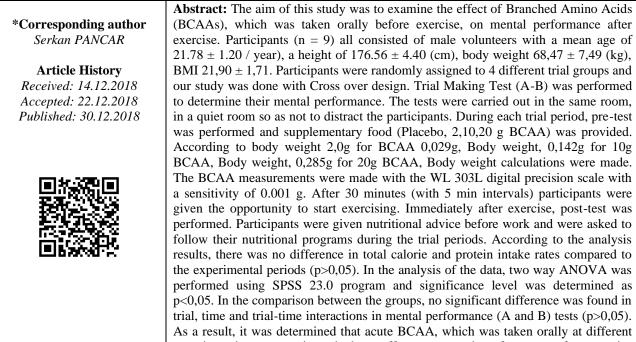
# Scholars Journal of Arts. Humanities and Social Sciences

Abbreviated Key Title: Sch. J. Arts Humanit. Soc. Sci. ©Scholars Academic and Scientific Publishers (SAS Publishers) (An International Publisher for Academic and Scientific Resources) ISSN 2347-5374(Online) ISSN 2347-9493(Print)

DOI: 10.36347/sjahss.2018.v06i12.016

# The Effect of BCAAS on Mental Performance after Exercise

Serkan PANCAR<sup>1\*</sup>, Şerife VATANSEVER<sup>2</sup>, Yakup Z. BİRİNCİ<sup>3</sup> <sup>1-3</sup>Uludag University, Faculty of Sport Sciences, Bursa, Turkey



#### (BCAAs), which was taken orally before exercise, on mental performance after exercise. Participants (n = 9) all consisted of male volunteers with a mean age of $21.78 \pm 1.20$ / year), a height of $176.56 \pm 4.40$ (cm), body weight $68,47 \pm 7,49$ (kg), BMI 21,90 $\pm$ 1,71. Participants were randomly assigned to 4 different trial groups and our study was done with Cross over design. Trial Making Test (A-B) was performed to determine their mental performance. The tests were carried out in the same room, in a quiet room so as not to distract the participants. During each trial period, pre-test was performed and supplementary food (Placebo, 2,10,20 g BCAA) was provided. According to body weight 2,0g for BCAA 0,029g, Body weight, 0,142g for 10g BCAA, Body weight, 0,285g for 20g BCAA, Body weight calculations were made. The BCAA measurements were made with the WL 303L digital precision scale with a sensitivity of 0.001 g. After 30 minutes (with 5 min intervals) participants were given the opportunity to start exercising. Immediately after exercise, post-test was performed. Participants were given nutritional advice before work and were asked to follow their nutritional programs during the trial periods. According to the analysis results, there was no difference in total calorie and protein intake rates compared to the experimental periods (p>0,05). In the analysis of the data, two way ANOVA was performed using SPSS 23.0 program and significance level was determined as p<0.05. In the comparison between the groups, no significant difference was found in trial, time and trial-time interactions in mental performance (A and B) tests (p>0,05). As a result, it was determined that acute BCAA, which was taken orally at different quantity prior to exercise, had no effect on mental performance after exercise (p>0,05). Keywords: Branched Amino Acid, Mental Performance, Trail Making Test.

# **INTRODUCTION**

Physical fatigue is defined as the inability to maintain rbody, so it is compulsory to take diets [7]. It is proved ral. It has be factors as possible causes of fatigue are represented; increased components during physical activity; protons, K<sup>+</sup>, ions, etc. protons, ions etc., decrease in the blood glucose level used by neurons involved in motor activities in some parts of the brain and increase of concentration tryptophan (Trp) and so 5hydroxytryptamine (5-HT) CNS in neurons involved in motor activity control is the cause of fatigue [2-5]. Although the distinction between central and peripheral fatigue is very frequent in the literature, it is very difficult to distinguish between them. Both mechanisms of fatigue affect each other [6].

There are 20 essential and non-essential amino acids in the human body [7] Branche- chain amino acid (BCAAs; valine, leucine, and isoleucine) are abundant and catabolized in the skeletal muscle, help to prevent protein breakdown, and elevate protein synthesis [8] BCAAs from these are rapidly digested (30 min) after

orally [9]. BCAAs are not synthesized by the human

that BCAAs reduced perceived fatigue [10] and increased physical performance [11]. In addition, after BCAAs are introduced into the body, the density of BCAAs in the plasma increases and the increase of Trp is balanced and may block tryptophan from entering the brain, delaying central fatigue [10, 4], reduce mental fatigue and improve cognitive performance result of exercise [3, 12, 13, 14, 15, 16]. When the previous studies were examined, it was observed that there are a limited number of studies on the effect of BCAAs on mental performance after exercise and different methods have been used in these studies [3, 15, 12, 9]. However, the study that examined the effect of preacute exercise BCAAs ingestion on mental performance could not be determined. As it is seen, more studies should be done to reveal the effect of BCAAs on mental performance. Therefore, the aim of this study was to investigate the effects of BCAAs on post-exercise mental performance.

Available Online: https://saspublishers.com/journal/sjahss/home

# MATERIALS AND METHODS

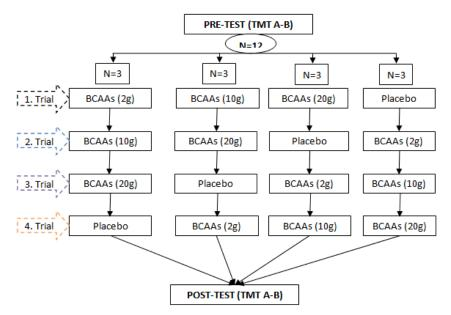
#### Selection of Subjects

The study was started with 12 participants and 3 of them were excluded from the study due to injury during the measurements or exercise protocol and because of this our study was completed with 9 participant. The mean age of the participants (n = 9) was  $21.78 \pm 1.20$  years, body weight was  $68.47 \pm 7.49$  kg., BMI was  $21.90 \pm 1.171$  kg/m2 and height was  $176.56 \pm 4.40$  m. In addition, as a result of analysis of nutrient follow-up, total calorie and protein intake ratio averages first week  $1904.75 \pm 357.88$  kcal,  $76.40 \pm 13.40$  g protein, second week  $2031.74 \pm 435.12$  kcal,  $79.36 \pm 14.20$  g protein, third week  $2022.07 \pm 443.53$  kcal,  $78.39 \pm 14.91$  g protein has been found.

#### **Experimental Desing**

In our study, a total of 4 trials of cross-over design was performed and after each trial, 7 days was given for regeneration in order to get rid of the effect of exercise. All participants were randomly divided into 4 (placebo, 2g, 10g and 20g BCAAs) trial groups and each trial group was consisted of 3 participants (Figure 1). All procedures were performed during the same time of the day for 4 trial to eliminate the effect of circadian rhythm.

Participants were given 10 minutes of general warming [9] and then they were allowed to perform Trial Making Test (TMT). Then, BCAAs (g/kg) intake was obtained and no information was given about the amount of BCAAs which they received. After 30 minutes, they were allowed to warm up and exercise again. TMT tests were performed immediately after the exercise protocol. Participants were informed about the absence of any physical activity or exercise and no food consumption and no smoking among the tests between trials. They should wear sportswear in the measurements and eat at least 2 hours before meals and sleep at least 10 hours [17].



**Fig-1: Experimental Dizayn** 

#### Procedure

Exercise: An acute exercise protocol was applied to the participants to create delayed muscle pain, which is frequently preferred in the studies. This protocol consists of a total of 100 drop-jumps. Participants were asked to leave from a height of 60 cm and jump upwards with maximum power at the time of contact with floor. Protocol were performed with 5 \* 20 jumps for 10 seconds between each jump and 2 minutes for rest between sets [18].

Warm-up: Warm up prptocol consists of jogging with low intensity for 10 minutes and static stretching for lower extremity muscles. Static stretching

applications were carried out slowly (active stretching), at a sensitivity point (on the pain threshold), for 2 times 10 seconds, and for 10 seconds between repeats. Static stretching applications for the determined muscle groups alter (calf, quadriceps, adductor, hamstring and hip rotator) were performed according to the method reported by [19].

Nutrition: One week before the study, 1-week diet follow-up (nutrient intake time and amount) was asked to do. Participants were informed about consuming the same foods in the first week or at similar values and sizes for other weeks. One day before the

#### Serkan PANCAR et al., Sch. J. Arts. Humanit. Soc. Sci., Dec, 2018; 6(12): 2269-2274

measurement days, they were informed that they should not take caffeine and consume alcohol.

Quantity of BCAAs: Previous studies with BCAAs showed that body weights were not taken into account when calculating the quantity of BCAAs [11, 20, 11, 21]. Since the average weight of men in the 20-25 age range is 70 kg [22], it was calculated 0.029g BCAAs \*Body weight for 2g, 0.142g BCAAs \*Body weight for 10g, 0.285g BCAAs\*Body weight for 20g. The quantity of BCAAs were measured with WL 303L digital precision scale with accuracy of 0.001 g. In this study, BCAAs without aroma and which containe Leucine, Isoleucine and Valine (ratio of 4:1:1) was used. Aspartam was added in 250 ml water for placebo.

Body Analysises: The height measurements of the participants were measured by Digital and 0.01 m. precision tool [23, 24]. Body analysises were done with Tanita BC 418 (Japan). The participants were asked to place the hand grip holder standing separately with both hands after placing the feet on the metal part with the bare settings. They have been informed that they should remain stationary until the measurement results.

## **Trial Making Test**

In part A of the test, a page containing 1 to 25 numbered and irregularly placed 25 circles is given to the participant (1-2-3). The participant is asked to combine these circles without removing the item. In section B, both numbers and letters are mixed together on the same page. The participant is asked to combine the circles with one another (1-a-2-b-3-c, respectively) without removing the pen. Completion times of the sections A and B of the test are recorded [25, 4, 26].

Although different interpretations have been used since the day TMT was developed, assessement the performance according to the completion time of A and B parts which was proposed by Reitan [27] have been used very friquently. In our study, TMT with foreign character was used. In the previous study, it has been proved that Turkish characters for person who is under 40 age can be used [26]. The tests were carried out in a silent environment by the same person. The participant was asked to start when he was ready for testing. The time between the start and end of the test was followed by a stopwatch and recorded in seconds.

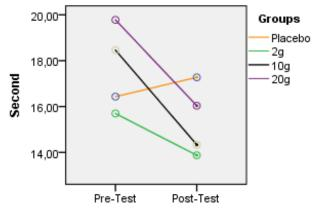
#### STATISTICAL ANALYSIS

Statistical evaluation of the data was accomplished by using a two-way analysis of variance with repeated-measures design by using SPSS 23.0 program. The two factors were supplement condition (2g,10g, 20g BCAAs and placebo) and repeated measures (pre-and post exercise). The level of significance for this investigation was set at p < 0.05.

## RESULTS

Participants were given nutritional advice before work and were asked to follow their nutritional programs during the trial periods. Quantities of energy and nutrients taken with daily consumed foods were calculated by using nutrition information system (BEBIS) program [28]. According to the analysis results, there was no difference in total calorie and protein intake rates compared to the experimental periods for each person (Two-factor ANOVA, p>0,05).

**Trial Making Test-A** 



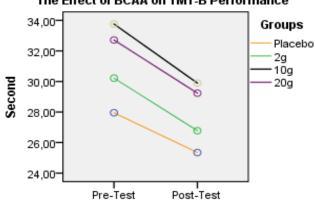
# The Effect of BCAA on TMT-A Performance

#### Fig-1: Comparision of TMT-A performance between groups (Placebo, 2g, 10g and 20g)

The baseline of TMT-A performances did not differ significantly between 4 trials (Two-factor ANOVA, p>0.05). As compared result of TMT-A to trials (Placebo, 2, 10, 20 g BCAAs) according to Two-

way ANOVA, a main effect of trial (0,77), a main effect of time (0,02), a main effect of trial and time interaction (0,22) were found.

# **Trial Making Test-B**



The Effect of BCAA on TMT-B Performance

Fig-2: Comparision of TMT-B performance between groups (Placebo, 2g, 10g and 20g)

The baseline of TMT-B performances did not differ significantly between 4 trials (Two-factor ANOVA, p>0,05). As compared result of TMT-B to trials (Placebo, 2, 10, 20 g BCAAs) according to Two-way ANOVA, a main effect of trial (0,64), a main effect of trial and time interaction (0,95) were detected.

# CONCLUSION AND DISCUSSION

In our study, it was determined that BCAAs which was taken orally before exercise and in different amounts did not have an effect on TMT (A and B) after exercise, which are used to measure mental performance (p > 0,05).

When previous studies have been examined, we concluded that the studies were designed differently and so they have different result. Manzo [12] evaluated the effect of BCAAs on post-exercise mental performance (Stroop Color and Word Test). Placebo and BCAAs (3:1:1/18 g) group found significant improvement, but no significant difference between groups (p>0.05). On the contrary, Blomstrand et al. [10] subjects (cylists) were given a total amount of 6-8g of BCAAs or 90 mg/kg body weight. The subjects prformed 60 min of standardised ergometer cycle exercise at 70% of the maximal oxygen uptake, followed by another 20 min at their maximum. The results showed that the subjects' ratings of mental fatigue on two different Borgscales were lower during the exercise when they consumed the solution containing BCAAs during exercise as compared to placebo. Chang et al. [15] studied the effect of combined supplementation of BCAAs and arginine on intermittent sprint performance in simulated handball games on 2 consecutive days. This study concluded that BCAAS and arginine supplementation could improve performance in intermittent sprints on the second consecutive day of simulated handball games in welltrained athletes by potentially alleviating central fatigue. Hassmen et al. [13] examined the effcet of either a mixture of BCAAs in a carbohydrate solution or a placebo drink on a 30-km cross-country race. This study showed that BCAAs supplementation seemed to have an effect on the more complex tasks, While no effect could be detected on the less demanding ones. However, an intake of BCAAs during exercise modified only slightly the exercise-induced changes in mood. Mikulski et al. [2] investigated the effectiveness of oral BCAAs+ L-ornithine L-aspartate supplementation to reduce plasma ammonia concentration and enhance psychomotor performance during exhaustive exercise in healthy men. They found that supplementation with BCAAs and L-ornithine L-aspartate is a useful way to improve multiple choice reaction time during highintensity exercise. Similarly, Wiśnik et al. [4] examined the effect of BCAAs ingestion on psychomotor performance during the effort. Ten male soccer players were submitted to BCAAs and placebo trials at 1-week intervals in a randomized order. BCAAs (7 g) or placebo were given 1 h before exercise in a double blind manner. They founded that BCAAs could prevented deterioration of multiple choice reaction time, which reflects improved psychomotor performance. In addition, Yang et al. [3] studied was to investigate the supplementation of branched-chain amino acids (BCAAs), arginine, and citrulline on performance after a simulated match. Nine male tennis players consumed 0.17 g/kg BCAAs, 0,05 g/kg arginine, and 0.05 g/kg citrulline, or placebo. This study suggested that the supplementation could prevent the decline in perceptualmotor performance through alleviation of central fatigue by only BCAAs but prevention of excess hyperammonemia by arginine and citrulline. In other study, Mittleman et al. [29] investigated the effect of warm environment on central component of fatigue by using BCAAs. Significant improvement in physical performance was found: the average exercise time to

exhaustion during ergometer cycle exercise at 40% of the maximal oxygen uptake when the subjects received BCAAs as compared with the placebo.

In this study, it was determined that BCAAs, which was taken by orally in different amounts (Placebo, 2,10,20g BCAAs) before exercise, had no effect on mental performance after exercise. While there was no significant performance-enhancing effect observed during of TMT (supposedly assessing speed of cognition function), this may have actually been a reflection of the subject's ability to memorize the test as an element of familiarization was present. However, in some previous studies, BCAAs has been shown to reduce and delayed central nervous system fatigue and so it has positive effects on mental performance. Further studies are needed on the effects of BCAAs on the central nervous system, its optimum amount and when it should be taken.

## REFERENCES

- 1. Newsholme EA, Blomstrand E. Branched-chain amino acids and central fatigue. The Journal of nutrition. 2006 Jan 1;136(1):274S-6S.
- Mikulski T, Dabrowski J, Hilgier W, Ziemba A, Krzeminski K. Effects of supplementation with branched chain amino acids and ornithine aspartate on plasma ammonia and central fatigue during exercise in healthy men. Folia neuropathologica. 2015 Jan 1;53(4):377-86.
- 3. Blomstrand E. A role for branched-chain amino acids in reducing central fatigue. The Journal of nutrition. 2006 Feb 1;136(2):544S-7S.
- 4. Gomez-Merino D, Bequet F, Berthelot M, Riverain S, Chennaoui M, Guezennec CY. Evidence that the branched-chain amino acid L-valine prevents exercise-induced release of 5-HT in rat hippocampus. International journal of sports medicine. 2001 Jul;22(05):317-22.
- Newsholme EA, Blomstrand DE. Tryptophan, 5hydroxytryptamine and a possible explanation for central fatigue. InFatigue 1995 (pp. 315-320). Springer, Boston, MA.
- Aslankeser Z. Anaerobik antrenmanların santralperiferik yorgunluk ve toparlanma süreçlerine etkileri. Sağlık Bilimleri Enstitüsü, Beden Eğitimi ve Spor Anabilim Dalı, Doktora Tezi, Adana: Çukurova Üniversitesi. 2010.
- Nosaka K, Sacco P, Mawatari K. Effects of amino acid supplementation on muscle soreness and damage. International journal of sport nutrition and exercise metabolism. 2006 Dec;16(6):620-35.
- Rahimi MH, Shab-Bidar S, Mollahosseini M, Djafarian K. Branched-chain amino acid supplementation and exercise-induced muscle damage in exercise recovery: A meta-analysis of randomized clinical trials. Nutrition. 2017 Oct 1;42:30-6.
- 9. Shimomura Y, Inaguma A, Watanabe S, Yamamoto Y, Muramatsu Y, Bajotto G, Sato J,

Shimomura N, Kobayashi H, Mawatari K. Branched-chain amino acid supplementation before squat exercise and delayed-onset muscle soreness. International journal of sport nutrition and exercise metabolism. 2010 Jun;20(3):236-44.

- Blomstrand E, Hassmén P, Ek S, Ekblom B, Newsholme EA. Influence of ingesting a solution of branched-chain amino acids on perceived exertion during exercise. Acta Physiologica Scandinavica. 1997 Jan;159(1):41-9.
- Damas F, Phillips SM, Libardi CA, Vechin FC, Lixandrão ME, Jannig PR, Costa LA, Bacurau AV, Snijders T, Parise G, Tricoli V. Resistance traininginduced changes in integrated myofibrillar protein synthesis are related to hypertrophy only after attenuation of muscle damage. The Journal of physiology. 2016 Sep 15;594(18):5209-22.
- 12. Manzo M. The Effect of BCAA Supplementation on Mental Performance Following Exercise.2017.
- Hassmén P, Blomstrand E, Ekblom B, Newsholme EA. Branched-chain amino acid supplementation during 30-km competitive run: mood and cognitive performance. Nutrition (Burbank, Los Angeles County, Calif.). 1994;10(5):405-10.
- 14. Greer BK, White JP, Arguello EM, Haymes EM. Branched-chain amino acid supplementation lowers perceived exertion but does not affect performance in untrained males. The Journal of Strength & Conditioning Research. 2011 Feb 1;25(2):539-44.
- 15. Chang CK, Chien KM, Chang JH, Huang MH, Liang YC, Liu TH. Branched-chain amino acids and arginine improve performance in two consecutive days of simulated handball games in male and female athletes: a randomized trial. PLoS One. 2015 Mar 24;10(3):e0121866.
- 16. Chen IF, Wu HJ, Chen CY, Chou KM, Chang CK. Branched-chain amino acids, arginine, citrulline alleviate central fatigue after 3 simulated matches in taekwondo athletes: a randomized controlled trial. Journal of the International Society of Sports Nutrition. 2016 Dec;13(1):28.
- 17. Vatansever-Ozen S, Tiryaki-Sonmez G, Bugdayci G, Ozen G. The effects of exercise on food intake and hunger: Relationship with acylated ghrelin and leptin. Journal of sports science & medicine. 2011 Jun;10(2):283.
- Howatson G, Hoad M, Goodall S, Tallent J, Bell PG, French DN. Exercise-induced muscle damage is reduced in resistance-trained males by branched chain amino acids: a randomized, double-blind, placebo controlled study. Journal of the International Society of Sports Nutrition. 2012 Dec;9(1):20.
- GELEN E, MERİÇ B, YILDIZ S. Farklı Isınma Protokollerinin Sürat Performansına Akut Etkisi. Turkiye Klinikleri Journal of Sports Sciences. 2010;2(1):19-25.
- 20. Gee JP. Gaming lives in the twenty-first century: Literate connections. Springer; 2016 Jun 7.

#### Serkan PANCAR et al., Sch. J. Arts. Humanit. Soc. Sci., Dec, 2018; 6(12): 2269-2274

- 21. Jackman D, Pao W, Riely GJ, Engelman JA, Kris MG, Jänne PA, Lynch T, Johnson BE, Miller VA. Clinical definition of acquired resistance to epidermal growth factor receptor tyrosine kinase inhibitors in non–small-cell lung cancer. Journal of clinical oncology. 2010 Jan 10;28(2):357.
- 22. Baysal A. Beslenme. Ankara; Hatipoğlu Yayınevi. 2011; (pp.70)
- 23. Pancar Z, BİÇER M, ÖZDAL M. 12–14 yaş grubu bayan hentbolculara uygulanan 8 haftalık pliometrik antrenmanların seçilmiş bazı kuvvet parametrelerine etkisi. Spor ve Performans Araştırmaları Dergisi.;9(1):18-24.
- 24. Pancar Z, Biçer M, Özdal M. Effect of 8-Week Plyometric Training on Selected Strength Parameters of 12-14 Aged Woman Handball Players. Journal of Sports and Performance Researches. 2018;9(1):18-24.
- 25. Sezgin P, Budak ME, Kara D. Üniversite öğrencilerinin algıladığı stresin iz sürme testi performansına etkisi üzerine bir araştırma1.

- 26. Cangöz B. Türkçe ve İngilizce Alfabe Kullanımı Genç ve Yaşlı Yetişkinlerin İz Sürme Testi (İST) Puanlarını Etkiler Mi?. Journal of Faculty of Letters/Edebiyat Fakultesi Dergisi. 2009 Dec 1;26(2).
- 27. Reitan RM. Validity of the Trail Making Test as an indicator of organic brain damage. Perceptual and motor skills. 1958 Dec;8(3):271-6.
- Teber D, Guven S, Simpfendörfer T, Baumhauer M, Güven EO, Yencilek F, Gözen AS, Rassweiler J. Augmented reality: a new tool to improve surgical accuracy during laparoscopic partial nephrectomy? Preliminary in vitro and in vivo results. European urology. 2009 Aug 1;56(2):332-8.
- 29. Mittleman KD, Ricci MR, Bailey SP. Branchedchain amino acids prolong exercise during heat stress in men and women. Medicine and science in sports and exercise. 1998 Jan;30(1):83-91.