Scholars Journal of Applied Medical Sciences (SJAMS)

Sch. J. App. Med. Sci., 2016; 4(1A):57-61

©Scholars Academic and Scientific Publisher (An International Publisher for Academic and Scientific Resources) www.saspublisher.com ISSN 2320-6691 (Online) ISSN 2347-954X (Print)

DOI: 10.36347/sjams.2016.v04i01.012

Original Research Article

A comparative study between open versus laparoscopic cholecystectomy

Dr. Amey Doke*¹, Dr Ninad Gadekar², Dr Jayant Gadekar³, Dr Niranjan Dash⁴, Dr Santosh Unawane⁵

1,2</sup> Assistant professor Department of surgery, ³Professor & Head Of Department of surgery, ⁴Professor Department of surgery, ⁵Resident Department of surgery

Padmashree Dr. Vithalrao Vikhe Patil Medical College & Hospital, Near Govt. Milk Dairy, Vilad Ghat, Ahmednagar, Maharashtra

*Corresponding author

Dr. Amey Doke

Email: ameydoke@gmail.com

Abstract: The main objective is Laparoscopic cholecystectomy has rapidly become established as the popular alternative to open cholecystectomy, but it should have a safety profile better than of open procedure. The aim of this study was to compare conventional cholecystectomy and laparoscopic cholecystectomy with respect to duration of procedure, complications, postoperative pain, analgesic requirement and period of hospital stay. In method 50 consecutive patients below 70 years presenting with calculous cholecystitis with no evidence of CBD stones were randomized to undergo open and laparoscopic cholecystectomy. In results the duration of pain, rate of complications and hospital stay were significantly lower in laparoscopic group. In Conclusion the main advantages of LC were reduced postoperative pain with less duration of analgesic intake, more rapid recovery, reduced hospital stay and early return to normal work.

Keywords: Cholelithiasis, Laparoscopic cholecystectomy, Open cholecystectomy

INTRODUCTION

Gall stones are one of the major causes of morbidity and mortality all over the world. Until the end of 1980's, open Cholecystectomy was the gold standard for treatment of stones in gall bladder. First Cholecystectomy performed in 1882 by Karl Langenbuch [1].

In the early 1990s, the laparoscopic approach rapidly replaced open surgery as the standard procedure. The laparoscopic procedure was found to cause less scarring, shorter hospital stay and faster recovery than the open procedure, but probably at the expense of a higher rate of bile duct injuries [2].

We live in an era of surgical innovation that has seen the development and expansion of various types of laparoscopic surgery in which the incisions made are increasingly small. It is well established that laparoscopic surgery, in comparison with more traditional methods, results in fewer post-operative complications and leads to earlier patient mobility and recovery of the normal activities of daily life. The safety of laparoscopic cholecystectomy for the elderly has also been confirmed in many studies as an acceptable procedure and is now the preferred method for cholecystectomy [3].

The major complications are significantly less in laparoscopic cholecystectomy and it has become the mainstay of management of uncomplicated gallstone disease. However 20 years after its inception, uncertainty persists about the application of laparoscopic techniques to the management of patients with complicated gallstone disease [4].

Post operative pain, cosmesis and later complication like incisional hernia, intestinal obstruction should help to decide which technique are better [5].

Aims and objectives

The aim of this study was to compare conventional cholecystectomy and laparoscopic cholecystectomy with respect to duration of procedure, complications, postoperative pain, analgesic requirement & period of hospital stay.

MATERIAL AND METHODS

This study consists of 50 patients who have undergone gallbladder removal in PDVVPF's Medical College, Ahmadnagar. 25 patients who have undergone laparoscopic cholecystectomy and 25 patients who have undergone open cholecystectomy for a study period of one year have been taken into the study.

Inclusion criteria:

Patients with cholelithiasis proved by USG with symptomatalogy consistent with cholelithiasis fit for elective cholecystectomy will be included in the study.

Exclusion criteria:

Patients with following conditions will be excluded from the study.

- History or investigations suggesting CBD stones
- History of previous abdominal surgery
- Patient's age above 70 years.

Follow-up: The patients were followed up for a period of 3-8 months.

RESULTS

9 patients of LC and 10 patients of OC were males. Among LC 16 patients were females and among OC group 15 were females (Table-1).

The time taken was generally lesser in laparoscopy surgery than in open

cholecystectomy(Table-2).

28% of patients who underwent open surgery had complications and 16% of patients who underwent laparoscopic surgery had complications. The overall percentage of complications is lesser in laparoscopic surgery than open surgery(Table-3).

The VAS was median grade 2 in LC group as compared to median grade 4 in LC group. The NSAID'S were used for more days in OC group compared to LC group(Table-4)..

- 23 patients who underwent laparoscopic surgery had analgesics only for a maximum of 5 days whereas all patients who underwent open surgery had analgesics for >5 days (Table-5).
- 23 patients who underwent laparoscopic cholecystectomy were discharged before 5 days. All patients who underwent OC stayed >5 days in hospital(Table-6).

Table 1: Sex distribution

Sex	Laparoscopic Cholecystectomy	Open cholecystectomy	
Male	9	10	
Female	16	15	

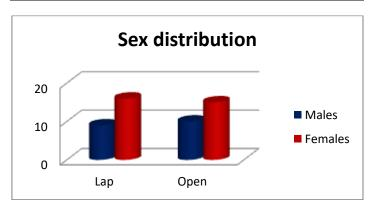


Table 2: Time taken for surgery

Laparoscopic cholecystectomy			Open cholecystectomy				
< 1½	%	> 11/2	%	> 11/2	%	> 11/2	%
22	88	3	12	17	68	8	32

P value = < 0.05

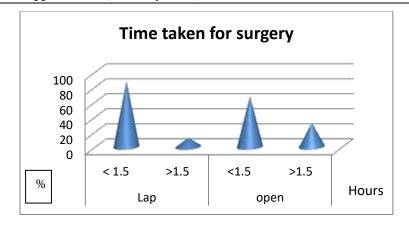


Table 3: Complications

Complication	Open	%	Lap	%
Bleeding	3	12	3	12
Wound infection	4	16	1	4
CBD injury	0	0	0	0
Total		28		16

P value = <0.05

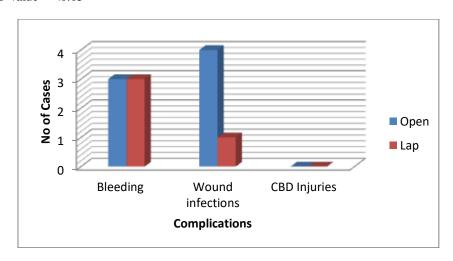


Table 4: Pain score

	LC	OC	P Value
VAS (Grade 0.5)	Grade 2	Grade 4	0.024
Range	0-3	1-5	(S)

P value=<0.001

Table 5: Number of days of analgesics

Surgery	<5 days	%	>5 days	%
LC	23	92	2	8
OC	0	0	25	100

LC (Laparoscopic cholecystectomy) OC (Open cholecystectomy)

P value = < 0.001

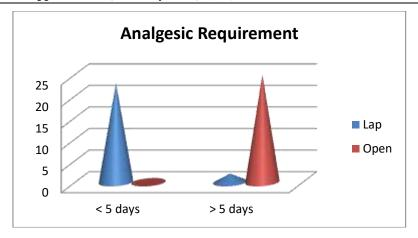
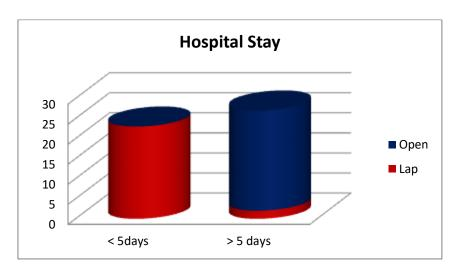


Table- 6: Number of days of in hospital stay

Surgery	<5 days	%	>5 days	%
LC	23	92	2	8
OC	0	0	25	100

LC (Laparoscopic cholecystectomy) OC (Open cholecystectomy)

P value= < 0.001



DISCUSSION

The time taken for laparoscopic surgery was found to be more than open cholecystectomy according to Supe AN *et al.*; [6] According to Waldner H *et al.*; there was no significant time difference between both the procedures [7]. According to the author's study the overall time taken for laparoscopic surgery was found to be less than for open surgery.

12% of patients according to author's study, who had undergone laparoscopic cholecystectomy only had minimal bleeding (< 50ml), whereas only 8 % of patients who underwent open surgery had about 50-200 ml of bleeding and 4 % in the open cholecystectomy group had more than 200ml of blood loss.

Patients who underwent open cholecystectomy need antibiotics coverage for at least 4 to 5 days more

than the patients who undergo laparoscopic cholecystectomy according to Supe AN *et al*[7]. Antibiotic requirement was found to be less in laparoscopic surgery according to Foster D.S et al and Phillips E *et al*[8, 9]. In the author's study 92% of patients who underwent laparoscopic surgery required antibiotic for a maximum of 5 days whereas all patients who underwent open surgery required antibiotic for more than 5 days.

23 of laparoscopic cholecystectomy patients in the author's study, required analgesics for less than 5 days. In the open surgery analgesic requirement was for at least 8-10 days. Two patients even required analgesics for upto 15 days. Need for analgesic is more in open than in laparoscopic surgery according to Waldner H *et al.*; and Supe AN *et al.*; [6, 7].

In Carbajo Caballero et al's study the rate of complications was more in the open procedure than in laparoscopic cholecystectomy [11]. Complication rate is higher in open than in laparoscopic surgery [6, 12]. In the author's study 12% of patients who underwent open cholecystectomy had excessive bleeding, 16% had wound infection. In laparoscopic surgery the rate of complications was found to be 12% for bleeding which was minimal, 4% for wound infection.

Patients who underwent open cholecystectomy had longer in hospital stay than those who underwent laparoscopic cholecystectomy. According to Verma G et al;[12] 96% of patients in the authors study had an hospital stay of less than 5 days but all patients who underwent open surgery were hospitalized postoperatively for more than 5 days.

In the studies conducted by Carbajo *et al.*;[6], Supe AN *et al.*; [11] and Verma GR *et al.*[12] patients who underwent laparoscopic cholecystectomy could get back to their routine work faster. The mean time taken for laparoscopic patients to resume routine activity was 12.8 days and 34.8 days in open surgery as seen in Steven HP et al's study[10]. In the authors study only 2 patients who had laparoscopic surgery took more than 1 week to resume routine work whereas all patients who underwent open surgery took upto 2 weeks and more to resume routine work.

According to Stevens HP et al the cost involved in open surgery is found to be more than in laparoscopic surgery [10]. In one study there was not much cost different between both procedures [11]. According to the author's study laparoscopic surgery averagely worked out to cost about 11,500-12,500 rupees and open surgery about 9,000-10,000 rupees.

CONCLUSION

Laparoscopic cholecystectomy is a considerable advancement in the treatment of gallbladder disease. The advantages of laparoscopic cholecystectomy are several.

- Technically, the dissection of the cystic artery and cystic duct is very precise and bleeding is easily controlled with less perioperative blood loss.
- LC is associated with less chances of wound infection and there is no risk of wound dehiscence.
- The degree of post operative pain and its duration is less.
- The duration of hospital stay is less and patients can be discharged quickly from the hospital.
- The cosmetic advantage in LC is obvious

REFERENCES

1. Beal JM; Historical perspective of gall stone disease. Surg Gynecol obstet 1984,158, 181

- 2. Harboe KM, Bardram L; database. Int J Qual Health Care. 2011; 23(5):565-73.
- Kuwabara K, Matsuda S, Ishikawa KB, Horiguchi H, Fujimori K; Comparative Quality of Laparoscopic and Open Cholecystectomy in the Elderly Using Propensity Score Matching Analysis Gastroenterology Research and Practice, 2010; 10. Article ID 490147.
- 4. Sheikh U, e Azam S, Mallah MQ, Laghari QA, Choudhry AM; Comparative study of morbidity of laparoscopic versus open cholecystectomy in complicated gallstone disease. Gomal journal of medical sciences 2011; 9 (2).
- Solanki K., Parmar H, Gohil V, Shah S;
 Comparative Study between Open V/S Laparoscopic Cholecystectomy. NJIRM 2010; 1(1).
- 6. Supe AN, Bapat VN, Pandya SV, Dalvi AN, Bapat RD; Laparoscopic versus open cholecystectomy Indian J. Gastroenterolgy, 1996; 15(3): 94-6.
- 7. Waldner H; Laparoscopic versus open cholecystectomy in acute cholecystitis Langen Becker Arch. Chir Suppl. Kongress bd 1997; 144:1177-9.
- 8. Prospective comparison of laparoscopic cholecystectomy in a community hospital: Foster, D.S. WV MED J 1995; 91(6) 270-272.
- 9. Phillips E, Carroll B; Laparoscopic cholecystectomy in acute cholecystitis. Am. Surg.1992, 58:273-276
- Stevens HP, Van De Berg M, Ruseler CH, Wereldsma JC; Clinical and financial aspects of cholecystectomy. Laparoscopic versus open technique. World J. Surg. 1997; 21(1): 91-6 Discussion 96-7.
- Carbajo CM, Martín DOJ, Blanco AJ, Cuesta DLLC, Atienza SR, Inglada GL, Vaquero P C; Surgical treatment of acute cholecystitis in the laparoscopic age. A comparative study: Laparoscopy against laparotomy: Rev. Esp. Enfem. Dig. 1998; 90 (11): 788-93.
- 12. Verma GR; Laparoscopic versus open cholecystectomy. Indian J Gastroenterology, 1997.