Scholars Journal of Applied Medical Sciences (SJAMS)

Sch. J. App. Med. Sci., 2017; 5(2E):668-671

©Scholars Academic and Scientific Publisher (An International Publisher for Academic and Scientific Resources) www.saspublishers.com

ISSN 2320-6691 (Online) ISSN 2347-954X (Print)

Original Research Article

A Study of Acute Myocardial Infarction in Young Adults With Reference To Occupation

Poongavanam Paranthaman¹, Thenrajan Balaji², Ponnuswamy Raja³, Jayakrishnan Jeyakumar⁴

¹Professor, ^{2,3,4}Assistant Professor, Department of General Medicine, Government Royapettah Hospital, Kilpauk Medical College, Chennai, Tamil Nadu, India

*Corresponding author

Thenrajan Balaji

Email: tbalajidr@gmail.com

Abstract: Acute myocardial infarction is one of the most common diagnoses in hospitalized patients, the typical patient with myocardial infarction is a man more than 50 years and women more than 60 years of age who presents with severe retrosternal chest pain which is squeezing, heaviness, choking or smothering radiating to left shoulder or jaw. We recently observed that acute myocardial infarction occurs in much younger age, more common in people with history of driving auto rickshaw in Chennai city. We know the risk factors for myocardial infarction are smoking, hypertension, diabetes, dyslipidemia, obesity, inactivity, etc. but we do not know whether any particular occupation is a risk factor for myocardial infarction. We recently observed that more admissions in ICCU in our hospital with myocardial infarction are young males with history of driving autorickshaw in the Chennai city for many years. This study aims to find the incidence of acute myocardial infarction in young adults in Chennai city in relation to different occupations. This study was conducted at the ICCU, Government Royapettah Hospital and Institute of Non-Communicable Diseases, Chennai between May 2009 and December 2010. It included 612 patients admitted with Acute Myocardial Infarction. The diagnosis was based mainly on the clinical symptoms and signs such as retrosternal chest pain, sweating and radiation to the shoulder and jaw with breathlessness and the ECG findings such as ST segment elevation more than 1 mm in limb leads and more than 2 mm in chest leads. We categorized them according to the age and occupation and analyzed the statistical significance with reference to Chi-square test. Out of the 612 patients studied, distribution among various occupations was as follows: 1. Auto driver: 97 (15.8%). 2. Watchman: 40 (6.5%). 3. Manual Laborer: 77 (12.6%). 4. Self-employed: 74 (12.1%). 5. Office worker: 64 (10.5%). 6. Housewife: 70 (11.4%). 7. Unemployed and pensioners: 190 (31%). Chi-Square test P value: 0.00. Likelihood ratio: 0.00. Linear by linear association: 0.00 which is statistically highly significant. There is a progressive increase in incidence of myocardial infarction as age advances in all occupations except in auto drivers where the peak incidence is at the age group 35 to 45 years (33/132) which constitutes 25 % of acute myocardial infarction in that age group which is statistically highly significant.

Keywords: Myocardial Infarction, Young Adults, Occupational Risk

INTRODUCTION:

There are several studies which reported that the myocardial infarction risk is higher in professional drivers [1]. A recent Swedish investigation indicated that bus driving in urban areas is associated with an increased risk of myocardial infarction, although no increased risk was found among bus drivers in rural areas [2]. The common risk factors for myocardial hypertension, infarction tobacco smoking, like dyslipidaemia, diabetes, in addition to the hereditary factors and obesity play a part in assessing the risk of developing myocardial infarction [3]. Further, low physical activity at work or during leisure time, cold, and heat has been proposed as risk factors for

myocardial infarction. Exposure to smoke in a traffic which contains certain chemicals has been associated with increased risk of myocardial infarction [4]. It is not known if this increased risk is due to any specific chemical such as carbon monoxide or polycyclic aromatic hydrocarbons (PAHs), and neither is it known if exposure to motor exhaust is of relevance for the increased risk of myocardial infarction among professional drivers. Among the drivers, the job stress and the high psychological demands has been proposed as risk factor for myocardial infarction.

MATERIALS AND METHODS

This study was conducted in the ICCU, Government Royapettah Hospital and Institute of Non-Communicable Diseases, Chennai between May 2009 to December 2010. It included 612 patients admitted with Acute Myocardial Infarction. The diagnosis of myocardial infarction was made based on the clinical

symptoms and signs at the time of admission and the ECG changes such as ST elevation

RESULTS

In our study, total number of patients were 612 of which 532 (86.9%) were male, 80 (13.1%) were female (Fig.1). We categorized them according to the occupation in the order of frequency.

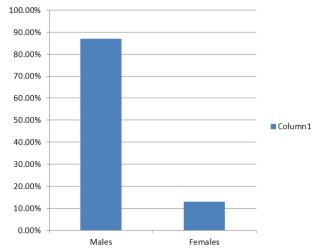


Fig 1: Gender wise Distribution of Myocardial Infarction

Distribution of Myocardial Infarction in different occupations

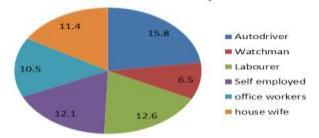


Fig 2: Myocardial Infarction in Different Occupations

1. Auto drivers: 97 (15.8%). 2. Watchman: 40 (6.5%). 3. Labourer: 77 (12.6%). 4. Self-employment: 74 (12.1%). 5. Office worker: 64 (10.5%). 6. Housewife: 70 (11.4%). 7. Unemployed, pensioners and others: 190 (31%).

Distribution of Myocardial infarction in young adults in different occupations

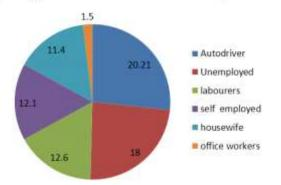


Fig 4: Myocardial Infarction in Different Occupations in Young Age

Total number of patients less than 45 years were 183 (29.9%) of which 37 (20.21%) were auto drivers, unemployed 32 (18%), laborers 23 (12.6%), self-employment 22 (12.1%), housewife 21 (11.4%), office workers 19 (1.5%), watchman 11 (6.5%), pensioners and others 18 (9.8%) (Fig. 3). We categorized them according to the age wise distribution in different

occupations and found that the incidence of myocardial infarction increases as the age advances in all occupations except auto drivers. In them more myocardial infarctions were observed in the young age, 35-45 years (20.21%), which is statistically significant (Fig. 4).

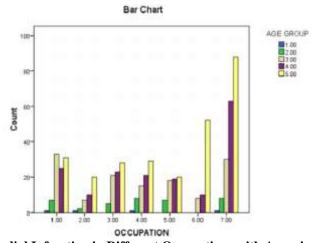


Fig 4: Myocardial Infarction in Different Occupations with Age wise Distribution

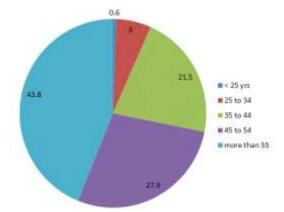


Fig 5: Age wise distribution Of Myocardial Infarction

Chi-Square test P value: 0.00.Likelihood ratio: 0.00.Linear by linear association: 0.00.Which is statistically highly significant.

DISCUSSION

In our study overall there is increased incidence of myocardial infarction in young age, 183 out of 612 (29.9%) as compared to middle and old age in all occupations, may be related to the life style changes like lack of physical activity and excess caloric intake in addition to the other risk factors like smoking, hypertension, dyslipidemia. We also observed that there is increased frequency of acute myocardial infarction as age advances in all occupations except in auto rickshaw drivers in whom myocardial infarction was higher in the age group less than 45 years than the other occupations, this may be related to exposure to smoke, chemicals, lack of physical activity, working for long hours of the day, psychological stress due to stress of traffic in busy city of Chennai. in addition to the other risk factors like smoking habits, dyslipidemia, diabetes, hypertension, obesity which was almost same as that of other occupations. Our observations are similar to other studies quoted in the reference [5]. In our study, we found that there is overall increase in myocardial infarction in young autorickshaw drivers in the age group 35 to 44 year accounts for 37 out of 183 (20.21%) followed surprisingly by unemployed 32 out of 183 (18%) may be due to stress of economical burden in the city to meet out the daily requirement of family in addition to other risk factors like smoking, diabetes, hypertension and dyslipidemia and physical inactivity followed by labourers 23 out of 183 (12.6%) this primarily due to life style changes The selfemployment was the next which accounts for 22 out of 183 (12.6%) may be attributed to the stress of competitive business in the city [6]. surprisingly the myocardial infarction in house wife in young age is also increased in our study which accounts for 21 out of 183 11.4%), office workers 19 out of 183 (10.3%) .Watchman 11 out of 183 (6.5%), pensioners and others 18 out of 183 (9.8%) may accounts for less physical activity and the stress of managing family in the city life [7]. The myocardial infarction in younger age is less common among watchman, may be due to less commitment and relaxed life. In our study we have observed that there is over all increased incidence of myocardial infarction in young age it was also observed that this was more among the young auto rickshaw drivers in the Chennai city, .therefore we should take measures to prevent this occurrence by primary prevention in the form of health awareness camps and health education to prevent morbidity and mortality due to coronary artery diseases [8, 9].

CONCLUSION

There is a progressive increase in incidence of acute myocardial infarction as age advances except in auto rickshaw drivers where the peak incidence is in the age group of 35-44 years which constitutes 25% of myocardial infarction in that age group (Figure 4) which is statistically significant. This explorative study

gives some support to the hypothesis that occupational exposure particles increases risk of acute myocardial infarction in addition to smoking, diabetes, dyslipidemia, and hypertension and other risk factors and also the psychosocial work conditions may play a part in increased incidence of myocardial infarction and should be investigated further [10].

REFEREN CES

- Alfredsson L, Hammar N, Hogstedt C. Incidence of myocardial infarction and mortality from specific causes among bus drivers in Sweden. International Journal of Epidemiology. 1993 Feb 1; 22(1):57-61.
- 2. Michaels D, Zoloth SR. Mortality among urban bus drivers. International journal of epidemiology. 1991 Jun 1; 20(2):399-404.
- 3. Tüchsen F, Bach E, Marmot M. Occupation and Hospitalization with Ischaemic Heart Diseases: A New Nationwide Surveillance System Based on Hospital Admissions. International journal of epidemiology. 1992 Jun 1; 21(3):450-9.
- 4. Kristensen TS. Cardiovascular diseases and the work environment: a critical review of the epidemiologic literature on nonchemical factors. Scandinavian journal of work, environment & health. 1989 Jun 1:165-79.
- 5. Gupta R, Gupta VP. Meta-analysis of coronary heart disease prevalence in India.
- Krishnaswami S, Prasad NK, Jose VJ. A study of lipid levels in Indian patients with coronary arterial disease. International journal of cardiology. 1989 Sep 1; 24(3):337-45.
- Bhatnagar D. The metabolic basis of increased coronary risk attributed to people from the Indian subcontinent. Current Science-Bangalore. 1998 Jun 25; 74:1087-94.
- 8. Mehta JL, Orbach I. Role of new risk factors in Coronary artery disease. Indian heart journal. 1999; 51(3):261-7.
- Pais P, Yusuf S, Reddy KS, Nair KG. National multicentre case control study to identify risk factors for acute myocardial infarction (IHD) among Indians. Project proposal for National ICMR Multicentre Task Force Project, 1995.
- 10. Smith JK, Dykes R, Douglas JE, Krishnaswamy G, Berk S. Long-term exercise and atherogenic activity of blood mononuclear cells in persons at risk of developing ischemic heart disease. Jama. 1999 May 12; 281(18):1722-7.