## Scholars Journal of Applied Medical Sciences

Abbreviated Key Title: Sch J App Med Sci ISSN 2347-954X (Print) | ISSN 2320-6691 (Online) Journal homepage: www.saspublishers.com

### **HPTLC and Microscopic Study of Lantana camara**

Pathania Singh Mamta<sup>1</sup>, Sharma Priyanka<sup>1</sup>, Negi Diksha<sup>1</sup>, Jamwal Maneesha<sup>1</sup>, Pathania Singh Dhirendra<sup>2</sup> and Bhardwaj Payal<sup>3\*</sup>

<sup>1</sup>Department of Botany, SILB, Solan, Himachal Pradesh, India <sup>2</sup>Department of Higher Education, HP, Shimla, India <sup>3</sup>Department of Biophysics, Panjab University, Chandigarh India

\*Corresponding author: Dr. Payal Bhardwaj DOI: 10.36347/sjams.2019.v07i05.003

| Received: 30.04.2019 | Accepted: 09.05.2019 | Published: 17.05.2019

#### Abstract

Potential of various plants to control various diseases which mankind has been suffering since time immemorial, has led human being to exploit these plants for therapeutic uses. That's why human being for their benefits has started gathering information about plants that were useful as food or drug. Use of Lantana in herbal medicines since ancient times shows therapeutic potential of the plant in modern medicines as well as in pharmacological and toxicological activities.

Key words: HPTLC, Herbal medicines, therapeutic uses.

Copyright © 2019: This is an open-access article distributed under the terms of the Creative Commons Attribution license which permits unrestricted use, distribution, and reproduction in any medium for non-commercial use (NonCommercial, or CC-BY-NC) provided the original author and source are credited.

**Scientific Classification** 

Eukaryotic

Spermatophyta

Angiosperms

Dicotyledones

Verbinaceae

Plantae

Lamiales

Lantana

Camara

#### **INTRODUCTION**

The word Lantana camara has been derived from Latin word "lento" which means "to Bend" [1]. Described and given its binomial name by Linnaeus in 1753 [2, 3]. Lantana camara has ethnomedicinal uses. It has been used to cure various common diseases such as asthma, ulcer, cancer, leprosy, skin itches, measles, rabies and chikenpox. Studies show that this herb has amazing properties. This species has been used in medicines in many parts of the world. Lantana camara has been expanded or well established in many tropical and sub-tropical regions of the world and naturalized approximately in 60 countries or island groups between 35° N and 35°S latitudes. Lantana is a genus of about 150 species of perennial flowering plants; it was grown as ornamental plant in 17<sup>th</sup> and 18<sup>th</sup> century. This plant is native of tropical regions of the America and Africa. Lantana camara is an introduced species by the British, which turned itself into a noxious weed and expanded itself in almost all the possible habitats of India. This species is taming the present threat so Indian society can be benefitted by properly utilizing the plant and thereby also conserve the ecosystem with its bioresources. In Himachal Pradesh around 1,500 sq.km of area under forests lying in lower elevation (upto 1,000m) is highly infested with Lantana camara.

#### **ABOUT PLANT**

Scientific name: Lantana camara Synonyms: Camara vulgaris, Lantana scabrida, Lantana aculeata Common names: Sleeper weed, Lantana, Wild sage

1.

Domain

Phylum

Class

Order

Family

Genus

Species

Kingdom

Sub phylum

Urology

**Original Research Article** 

**∂** OPEN ACCESS



Fig-1: Flowers and leaves of mature Lantana camara plant

#### Ecology

Its wide spread and diverse distribution is a reflection of its wide ecological tolerances. The species occur in varied habitats ranging from open unshaded regions which include wastelands, rainforest edges, beachfronts, and forests distributed by activities such as fire logging [4, 5]. The species also thrive well in

disturbed areas which include road side, railway track and canals [6, 5]. Anthropogenic activities further aggravate the invasion and allow it to spread [7]. The two principal ingredients for successful establishment are its growth under climatic conditions and no cap on temperature or rainfall limit.

Habitat Parameters	Requirements
Light range	Sun to full sun
pH range	4.5-8.5
Temperature	Intolerant of frequent or prolonged freezing
Annual rainfall range	1000-4000mm
Soil range	Mostly sandy to clay loam
Water range	Semi- Arid to Normal
Altitude	Less than 2000m above sea level
Light conditions	Prefers unshaded habitats, can tolerate some shade

#### Table: 1 Habitat description of Lantana camara

#### Importance of Lantana camara

Lantana though being a noxious weed has several minor uses, mainly in herbal medicine. There are series of research studies conducted on the exploitation of chemical constituents present in different parts of plant species. Table 2 summarizes uses of *Lantana camara*.

Parts Used	Uses	
Plant	Act as hedge plant, provide perch sites and cover	
Flower	Nectar source for butterflies and moths	
Bark	Astringent and used as lotion in cutiginous ruptions, leprous ulcers	
Stalks	Raw material for paper pulp which is used for wrapping, writing or printing paper. Making baskets and temporary shelters. Used as biofuel.	
Leaves	Boiled and applied for swellings and pain in body. Alkaloidal fractions lower blood pressure, accerlate deep respiration and stimulate intestinal movements.	
Plant extracts	Draught-tolerant plant so good candidates for xeriscaping. Used in folk medicine for treatment of cancers, chicken pox, measles, asthma ulcers swellings etc.	

#### **MEDICINAL - IMPORTANCE**

*Lantana camara* is an important plant which is reported for various medicinal properties.

#### Anti-cancer and anti- proliferative activity

Different varieties of *Lantana* plant part were reported for anti-cancerous activity. Leaves of *Lantana camara* reported anti-proliferate activity against HEp-2

1683

(Laryngeal cancer) and NCI-H292 (Lung cancer) cell lines.

#### Anti-bacterial activity

Lantana camara roots and leaves were reported for anti-bacterial activity. The extract show anti-microbial activity against *Staphylococcus aureus*, *Proteus vulgaris*, *E. coli* etc. Leaves extract of *Lantana camara* showed highest activity against gram positive *Bacillus cereus* and gram negative *Salmonella typhi*.

#### Anti-fungal activity

Ethanol and hot water extract of *Lantana camara* was reported against wood destroying white and brown rot of fungi.

#### Anti -ulcerogenic activities

Anti-ulerogenic activity of methanol extract of leaf of *lantana camara* was reported on asprin, ethanol and cold resistance stress induce gastric lesions in rats.

#### Anti-helmentic activity

Helminthes infections are among most common infections in man,affecting proportion of population all over the world. Leaf extract of *Lantana camara* showed significant anti-helmintic activity on selected worms. Methanol extracts from the leaves, stems and roots of *Lantana camara* were investigated for their anthelmintic activity against *Pheritima posthuma* [8].

#### Allelopathic activity

There are alleochemiclas present in all parts of the plant. When these chemicals released in surrounding, interferes with germination of many species.

#### Wound Healing activity

Wound Healing is the natural body process of regenerating dermal and epidermal tissue. The plant is used as herbal medicine for treatment of antiseptic for wounds [9]. Prockop et al. [10] Wound healing is the body's natural process of regenerating dermal and epidermal tissue. Collagen accounts for 30% of the total protein in the human body. In normal tissue Collagen provides strength, integrity and structure. When tissues are disrupted following injury, collagen is required to repair and restore normal structure and function. However thermal burns to the skins produce a remarkably different healing response due to their effects on the cells and tissue. Beyond the area of total destruction induces nutrient starvation of involved tissue. Apart from thermal injury wound may arise due to physical injury and chemical injury or microbial infections.

Owing to the medicinal importance of this weed *Lantana*, present study was initiating to study the morphological and anatomical features of this plant.

Study also includes powder microscopy, phytochemical and HPTLC analysis of the same.

#### **MATERIALS AND METHODS**

Plant material along with the substratum was collected from Dharampur, Solan (HP). In laboratory, plant material after separation from the substratum was washed several times with tap water and then checked under binocular to avoid contamination with any other plant material.

The purified plant material was then cleaned in water with pressurized air to remove any adhering soil particles. It was finally washed with double distilled water and then dried at room temperature between folds of blotting sheet Each plant sample was then carefully identified observing both morphological as well as anatomical features. Part of collected plant material was shade dried for one week before powdering. The powdered material was stored in air tight packets for phytochemical and HPTLC analysis.

#### **RESULTS AND DISCUSSIONS**

#### **Morphological Features**

*Lantana* is a small herbaceous, erect perennial shrub with spiny branches and grow around 2-4m in height (Fig: 1).

- **Root:** Short tap root system is present and lateral root form carpet which helps in anchorage and absorption.
- Stem: The stem is divided into nodes and internodes. Leaves arise from the nodes. Stem perform the function of storage, asexual reproduction, protection or photosynthesis.
- Leaves: Leaves are simple and oppositely arranged along the stem leaf is stalked, crenate or serrated margin .The leaf blades are mostly egg shaped in outline with broad end at base(ovate) and have an strong aroma when crushed or rubbed.
- Flowers: Flowers is tubular (umbel round shape) and have four petals which are arranged in cluster in terminal stem. Flower is many coloured like red, yellow etc which depends upon inflorescences age and maturity.
- Fruits: Small berry like drupes fleshy which turns from green to dark purple when mature about 3mm in diameter.

Macroscopic analysis of *Lantana camara* leaves

It includes the evaluation of external features of leaves.

Pathania Singh Mamta et al., Sch J App Med Sci, May, 2019; 7(5): 1682-1689

	Table-3					
Sr .No.	Characters	Observation				
1	Condition	Fresh				
2	Colour	Bright-green				
3	Odour	Pungent				
4	Shape	Ovate				
5	Size	16 inches tall and 36 inches wide				
6	Surface	Upper-Rough and Lower-Hairy				
7	Apex	Acute-acuminate				
8	Margin	Serrate				
9	Venation	Reticulate				
10	Petiole size	1.5-2cm				
11	Blade of the leaf	5-6cm				

#### **Anatomical Features**

Transverse section *Lantana camara* **leaf** shows (Fig:2) the presence of:

• Upper epidermis

Epidermis

•

- Palisade Parenchyma
- Lower epidermis

- Vascular bundle
- Glandular trichome
- Cambium
- Spongy tissue

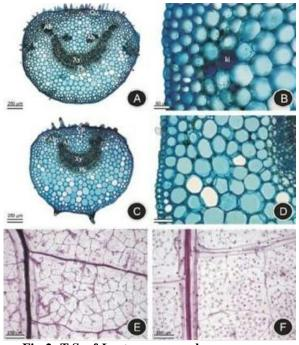


Fig-2: T.S. of Lantana camara leaves

# Transverse section of Stem (Fig: 3) showing presence of

- Cortex
- Trichomes (multicellular, unicellular)
- Vascular bundle

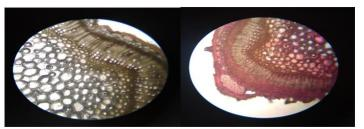


Fig-3: T.S. of Lantana camara stem

**Results of Powder Microscopy** 

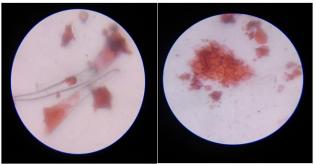


Fig-4: Trichomes and stomata Lantana camara leaves

**Results of HPTLC** 



Fig-5: Colour spots on TLC plate



Fig-6: TLC plate after oven drying

The scanned chromatograph of HPTLC at different wavelength (254nm, 366nm, 566nm) are

shown in graphs. Rf of different spots are seemed in TLC and their respective areas are shown as follow:

#### Track 6, ID: Lantana 900 900 800 800 700 700 600 600 500 500 400 400 300 300 200 200 100 100 0.00 0.20 0.40 0.60 1.00 0.20 0.40 Area % Start Start Max Max Max End End Peak Rf Height Rf Height Rf Height Area Assigned substance % 29.38 26780.3 30.96 1 -0.05 8.6 -0.00 654.2 0.03 515.8 unknown 2 0.03 516.4 0.05 526.4 23.64 0.15 21118.6 24.42 unknown \* 8.0 0.34 0.42 0.3 1.0 0.38 0.48 53.5 34.0 2.40 1.53 0.2 32.2 1.20 0.93 unknown \* unknown \* 0.41 1035.2 3 4 5 0.49 804.4 0.49 32.2 0.57 226.8 10.19 0.60 153.2 9851.3 11.39 unknown \* unknown \* 6 7 372.4 347.7 0.61 153.2 0.64 16.72 0.70 96.2 13516.4 15.63 0.70 0.75 15.62 0.85 13138.8 15.19 unknown \* 96.6 0.0 8 0.86 0.0 0.89 11.8 0.53 0.92 1.1 247.1 0.29 unknown \*

winCATS Planar Chromatography Manager

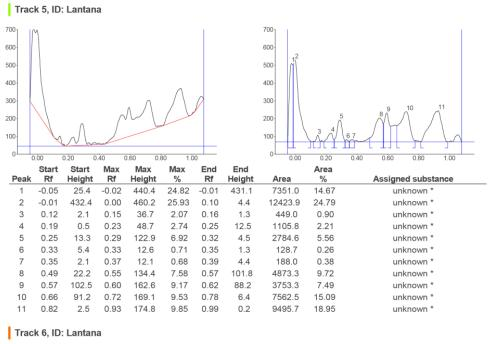
#### Evaluation results

Evaluation Sequence					
Track	Track type	Vial	Sample ID		
1	Sample	1	Rosemarry		
2	Sample	2			
3	Sample	3	Roylea cineria		
4	Sample	4	Roylea cineria		
5	Sample	5	Lantana		
6	Sample	6	Lantana		
Table o <u>Substar</u>	of substances		tion Tracks nm 1 2 3 4 5 6		

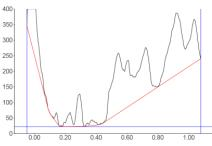
User : Shoolini University Tuesday, April 03, 2018 2:08:33 PM Approved :..... Report ID : 07E20403030E081F SN 1707W006, V1.4.10 Page 6 of 6

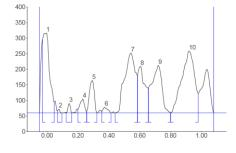
© 2019 Scholars Journal of Applied Medical Sciences | Published by SAS Publishers, India

1687



winCATS Planar Chromatography Manager

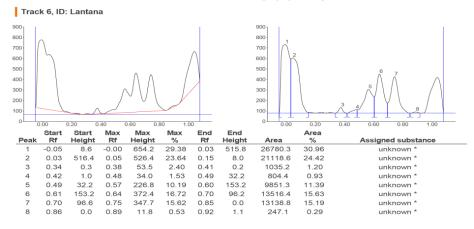




User : Shoolini University Tuesday, April 03, 2018 2:00:23 PM

Approved :..... Report ID : 07E20403030E0012 SN 1707W006, V1.4.10 Page 6 of 7

1688



winCATS Planar Chromatography Manager

Evaluation results

Evaluation Sequence					
Track	Track type	Vial	Sample ID		
1	Sample	1	Rosemarry		
2	Sample	2			
3	Sample	3	Roylea cineria		
4	Sample	4	Roylea cineria		
5	Sample	5	Lantana		
6	Sample	6	Lantana		
Table of substances					
Substance		Position Tracks			

User : Shoolini University Tuesday, April 03, 2018 2:08:33 PM Approved :.... Report ID : 07E20403030E081F SN 1707W006, V1.4.10 Page 6 of 6

#### REFFERENCE

- 1. Ghisalberti L. *Lantana camara Linn*. (Review). Fitoterapia. 2000; 71:467-485.
- Munir AA. A taxonomic review of Lantana camara L. and L. montevidensis (Spreng.) Briq.(Verbenaceae) in Australia. Journal of the Adelaide Botanic Garden. 1996 Aug 29:1-27.
- Kumarasamyraja D, Jeganathan NS, Manavalan R. A review on medicinal plants with potential wound healing activity. Int J Pharm Pharm Sci. 2012;2:105-1.
- 4. Thakur M, Mukhtar A, Thakur RK. Lantana weed (Lantana camara var. aculeata Linn.) and its possible management through natural insect pests in India. Indian Forester. 1992;118(7):466-88.
- Dogra KS, Kohli RK, Sood SK. An assessment and impact of three invasive species in the Shivalik hills of Himachal Pradesh, India. International Journal of Biodiversity and Conservation. 2009 May 31;1(1):004-10.

- Sharma GP, Raghubanshi AS, Singh JS. Lantana invasion: An overview. Weed Biology and Management. 2005 Dec;5(4):157-65.
- 7. Day MD, Wiley CJ, Playford J, Zalucki MP. Lantana: current management status and future prospects. 2003.
- Patel J, Kumar GS, Deviprasad SP, Deepika S, Qureshi MS. Phytochemical and anthelmintic evaluation of Lantana camara (l.) var. aculeate leaves against Pheretima posthuma. Journal of Global Trends in Pharmaceutical Sciences. 2011;2(1):11-20.
- Smith TF, Gaitatzes C, Saxena K, Neer EJ. The WD repeat: a common architecture for diverse functions. Trends in biochemical sciences. 1999 May 1;24(5):181-5.
- Prockop DJ, Kivirikko KI. Collagens: molecular biology, diseases, and potentials for therapy. Annual review of biochemistry. 1995 Jul;64(1):403-34.

© 2019 Scholars Journal of Applied Medical Sciences | Published by SAS Publishers, India