Scholars Journal of Engineering and Technology (SJET)

Sch. J. Eng. Tech., 2015; 3(2A):149-152

©Scholars Academic and Scientific Publisher (An International Publisher for Academic and Scientific Resources) www.saspublisher.com ISSN 2321-435X (Online) ISSN 2347-9523 (Print)

Research Article

Comprehensively evaluation of alkali-surfactant-polymer flooding recovery percent

Tao Jianwen¹, Song Kaoping², Yang Panpan³, Yang Zhao⁴

¹Deputy Party secretary and Labour Union chairman of the No.2 oil production plant of Daqing Oil Field Co.

²Vice-president of Northeast Petroleum University.

³Northeast Petroleum University

⁴ Associate professor, Northeast Petroleum University.

*Corresponding author

Tao Jianwen

Email: wangliya921@126.com

Abstract: Comprehensively analyze the factors affecting recovery percent of alkali-surfactant-polymer flooding and utilize ridge-formed distribution function to conform degree of membership to each evaluation factors. And then establish comprehensive evaluation models of alkali-surfactant-polymer flooding recovery percent in order to assess the recovery percent effect of second reservoir by ASP. Results show that this method has a certain significance for guiding recovery effects of oil blocks.

Keywords: ASP; fuzzy math; recovery percent; comprehensively evaluation method

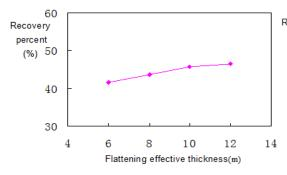
INTRODUCTION

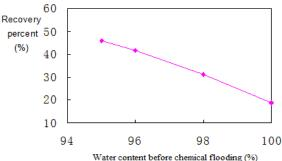
As the largest ASP flooding industrial field test in China, B1 region of Daqing oilfield has achieved a significant increase in enhancing oil recovery[1-2] and ASP flooding will become the leading development measure in Daqing oilfield as a consequence. ASP flooding means injecting a mixed solution of alkali, surfactant and polymer, these 3 chemicals [3,4] of which the EOR(Enhanced Oil Recovery) mechanism is reducing mobility, reducing oil/water interfacial tension, improving sweep efficiency and altering rock wettability [5]. Factors affecting ASP flooding recovery percent is numerous and complicated. In this paper, we raised an effective method to evaluate ASP flooding recovery percent by using fuzzy math which can solve multivariate fuzziness, uncertainty and difficult quantify

to find out the ASP flooding applicability in class II reservoirs according to test data from one block of B1 region.

OPTIMIZING EVALUATION INDEXES

We defined affecting factors of ASP flooding recovery percent by numerical simulation as shown in figure 1, among them, flattening effective thickness, degree control of chemical flooding, usage of chemicals and concentration of injection are positive correlation to recovery percent while permeability variation coefficient and water content before chemical flooding are negative correlation to recovery percent [6]. Then include these 6 indexes into the evaluation system about ASP development effectiveness.





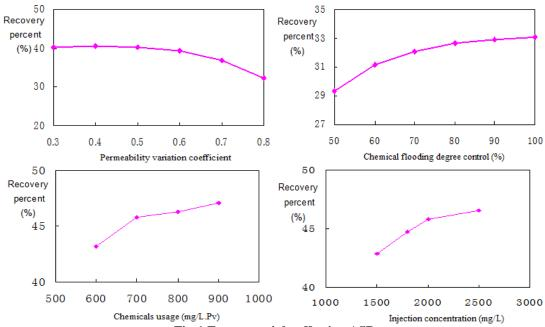


Fig-1 Factors mainly affecting ASP

EVALUATED METHOD OF RECOVERY PERCENT

Factor set to the fuzzy evaluation system of ASP recovery percent is $Y = \{y_1, y_2, L \ y_n\}$, n=6, whose factors are flattening thickness, degree control of chemical flooding and others. Judge set is $V = \{v_1, v_2, L \ v_m\}$, m=3, namely (class A well group, class B well group, class C well group) [7,8]. To judge single factor y_i (i=1, 2, ..., n), we can get fuzzy sets about V and form a judgment space (Y, V, R[9].

On the basis of maximum membership principle, we use ridge-formed distribution function to definite membership function. Due to the different levels of development to various factors, we expressed weight distribution by fuzzy set $W = \{w_1, w_2, L \ w_n\}$, among them.

$$W_{i} = P_{i} / \sum_{k=1}^{n} P_{k}, P_{i} = \sqrt[n]{\prod_{j=1}^{n} a_{ij}^{*}}$$
 (1)

Analyzing the former 6 factors by SPSS PASW Statistics which is integrated system using for analyzing data. Compared influential degree of each factor through output correlation matrix, namely concentration of injection usage of chemicals permeability variation coefficient degree control of chemical flooding water content before chemical flooding flattening effective thickness.

Utilizing analytical hierarchy process [10] to certain the weight of each factor and inducting scales 1~9 to construct judgment matrix so that we can obtain eigenvector corresponding to largest latent root of

matrix, namely the weight a_{ij}^* , which satisfies the principle of consistency.

Finally, we calculate membership of excellent program in system by means of fuzzy optimization model, namely the optimized membership degree of program. Due to the principle of maximum membership, we can obtain the optimal schedule of program.

$$u_{j} = \frac{1}{1 + \frac{\sum_{i=1}^{m} (W_{i} | r_{ij} - g_{i} |)^{2}}{\sum_{i=1}^{m} (W_{i} | r_{ij} - s_{i} |)^{2}}}$$
(2)

APPLICATION

We researched one certain block's ASP development effects in B1 region of Daqing oilfield by using fuzzy comprehensive evaluation method. The whole area is about $1.92~{\rm km}^2$ and the productive object is class II reservoirs. Based on effective thickness H_e of perforating channel and connecting directions, single well group is divided into A, B, C 3 classes by means of classified analysis and then evaluate the recovery percent respectively[11].

Class A well group: monolayer perforating channel sand H_e≥4m and a class of connectivity of channel sand≥2 directions;

Class B well group: monolayer perforating channel sand $H_e \le 4m$;

Class C well group: whole well channel sand $H_e \leq 4m$.

Affected factors of each well group are shown as follows:

Table-1: Well set parameters using for comprehensive evaluation

Factors Well group	Positive correlation				Negative correlation	
	Fattening thickness(m)	Chemical flooding degree control(%)	Chemicals usage(mg/L.PV)	Injection concentration (mg/L)	Water content before chemical flooding(%)	Variation coefficient
Cass A	6	50	1500	1800	95	0.6
Cass B	10	80	1600	2000	90	0.5
Cass C	8	75	1800	1600	97	0.7

According to maximum membership and consistency principle, we get membership matrix through ridge-formed distribution function:

$$R = \begin{bmatrix} 0 & 1 & 0.50 \\ 0 & 1 & 0.83 \\ 0 & 0.33 & 1 \\ 1 & 0.50 & 0 \\ 0.29 & 1 & 0 \\ 0.50 & 1 & 0 \end{bmatrix}$$

Recovery percent weight of each factor calculating by formula (1):

W=(W_1 , W_2 , ..., W_n) ^T=(0.365, 0.164, 0.064, 0.041, 0.100, 0.266) ^T

From formula (2), we know the membership degree of each class arranged as follows: $u_2>u_3>u_1$, namely class B well group of recovery percent is the best.

 $U=(0.098, 0.991, 0.325)^{T}$

Figure3 describes contrast curve of recovery percent and water content and obviously the development effect of class B well group is much better than class A and class C. Fuzzy evaluation results match the practice.

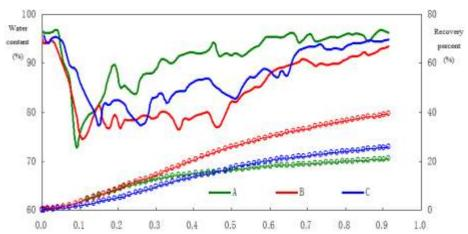


Fig-3 Comparison of recovery percent and water content

CONCLUSION

ASP is a enhanced oil recovery technology with considerable prospect [12]. What's more, the recovery percent to the ASP flooding industrial field test in B1 region of Daqing oilfield is expected to increase 19.5% by contrast of water flooding. The comprehensive evaluation model of ASP recovery percent on the basis of fuzzy evaluation and analytical hierarchy method has a certain significance, considering 6 affected factors. During the process of evaluation, the method eliminated man-made subjectivity and avoided homogeneity. Simultaneously the final result is consistent with reality so this method can be utilized to apply to evaluate recovery percent of other reservoirs.

REFERENCES

- Cheng J, Liao GZ, Yang ZY; Pilot test of ASP flooding in Daqing Oilfield. Petroleum geology & oilfield development in Daqing, 2001; 20(2):46-49.
- 2. Li S, Zhu Y, Zhao Y, Lan Y; Evaluation of pilot results of alkali-surfactant-polymer flooding in Daqing Oilfield. Acta Petrolei Sinica, 2005; 26(3):56-63.
- 3. Wang F, Wu X, et al.; Advances of ASP Flooding in Daqing Oilfield. Petroleum Geology & Oilfield Development in Daqing, 2009;(5):154-162.

- 4. Wang C, Cao X; Design and Applicating of ASP Systerm to the Close Well Spacing, Gudong Oilfield. SPE, 1997; 38321
- Song R; Study on residual oil distribution of thick reservoir after strong base ASP flooding in Xingbei oilfield. Zhejiang University, 2011.
- Tang G; Study on influenced factors of ASP flooding efficiencies. Southwest Petroleum Institute, 2005.
- 7. Xiao F, Zhang X, et al.; Applying fuzzy analysis and design in oil industry. Beijing Petroleum Industry Publishing, 1993; 207-214.
- 8. Yang L, Gao Y; Theory and Application of fuzzy mathematics(second edition). South China Technology University, 1992; 85-89.
- Du DF, Wang Q, Shi YL, Qin GK, Wang YJ, Ba ZC; A Fuzzy Judgment Model for Thermal Recovery Effect of Heavy Oil Reservoir . Xinjiang Petroleum Geology, 2012;33(3):331-333.
- 10. Wang L, Xu S; Introduction to the Analytic Hierarchy Process. Renmin University of China, 1990; 5(18):2.
- 11. Jingcui W; The research of triple compound flooding development effect evaluation in the east of the fault block in Beiyi district. Northeast Petroleum University, 2013.
- 12. Xuejia Z, Wei J; et al. Advances of ASP Flooding. Hangzhou chemical, 2009 (2):5-8.